
How technology can change the world

Panofsky Auditorium SLAC, Stanford University 24 August, 2012

The Klystron



Steven Chu and Arun Majumdar *Nature* **488**, pp. 294 – 303 (2012) August 16 issue.



doi:10.1038/nature11475

Opportunities and challenges for a sustainable energy future


The Industrial Revolution and the transition from horse power to *horsepower* transformed the world



J.M.W. Turner (1839) The H.M.S. Temeraire, distinguished in Battle of Trafalgar, being towed to her last berth to be broken up for scrap.

The gasoline-powered internal combustion engine rapidly replace horse powered vehicles.





New York, 5th Avenue, ~1890s

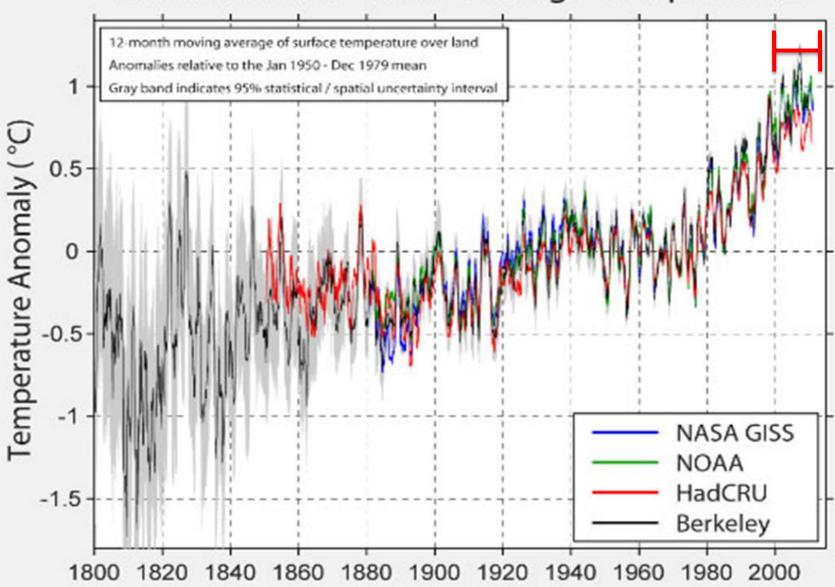
Detroit, circa 1920

Automobile technology was superior to horse-drawn vehicles. A serious environmental pollution issue hastened the transition.

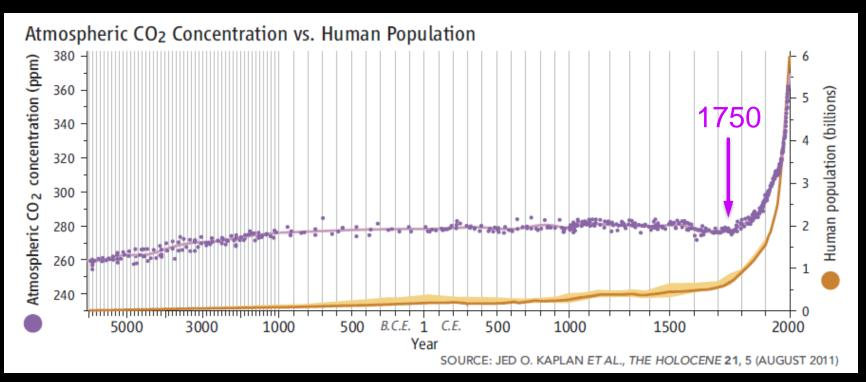
The ~160,000 horses in New York and Brooklyn in 1880 were producing 3 -4 millions pounds of horse manure and 40,000 gallons urine a day.* * http://www.uctc.net/access/30/Access%2030%20-%2002%20-%20Horse%20Power.pdf

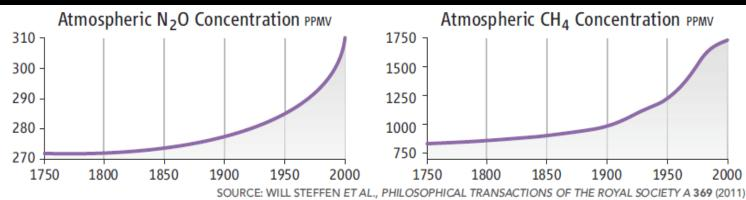
The temperature record 1800 - 2010

Annual Land-Surface Average Temperature



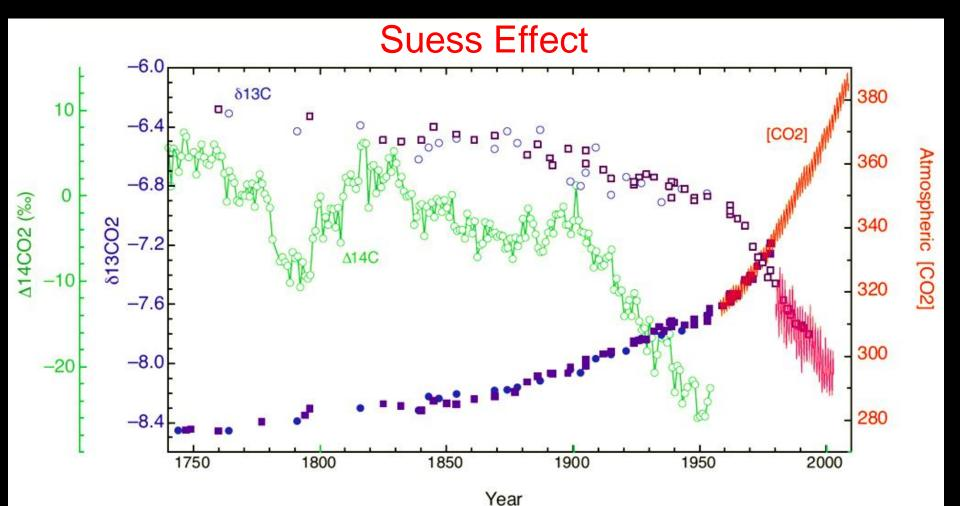
Greenhouse gases in the atmosphere *Science* **334**, 34 (2011)



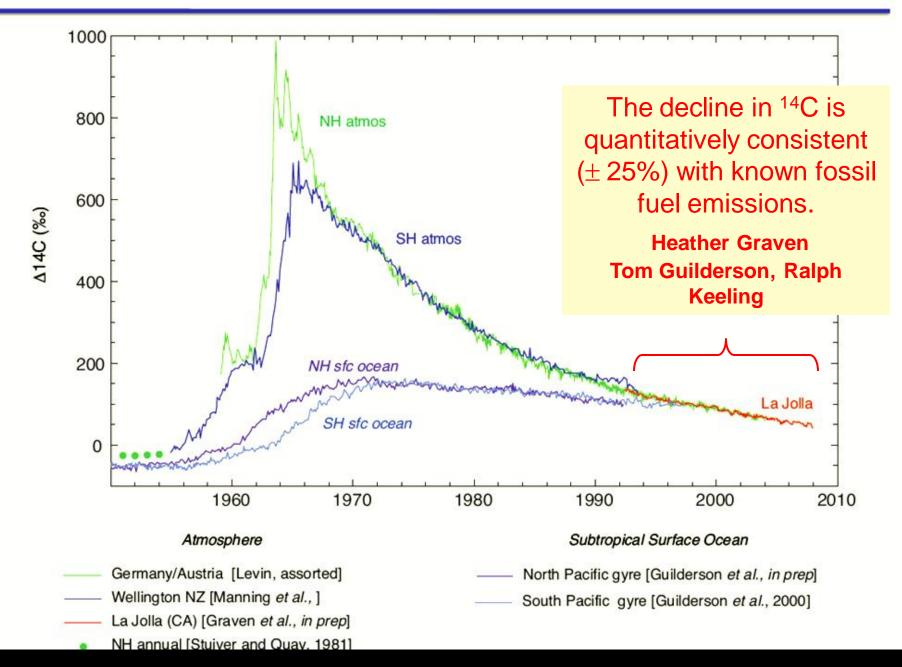


¹⁴C is produced through cosmic-ray bombardment. It is incorporated into plants and animals and decays with a 5,730 year half-life.

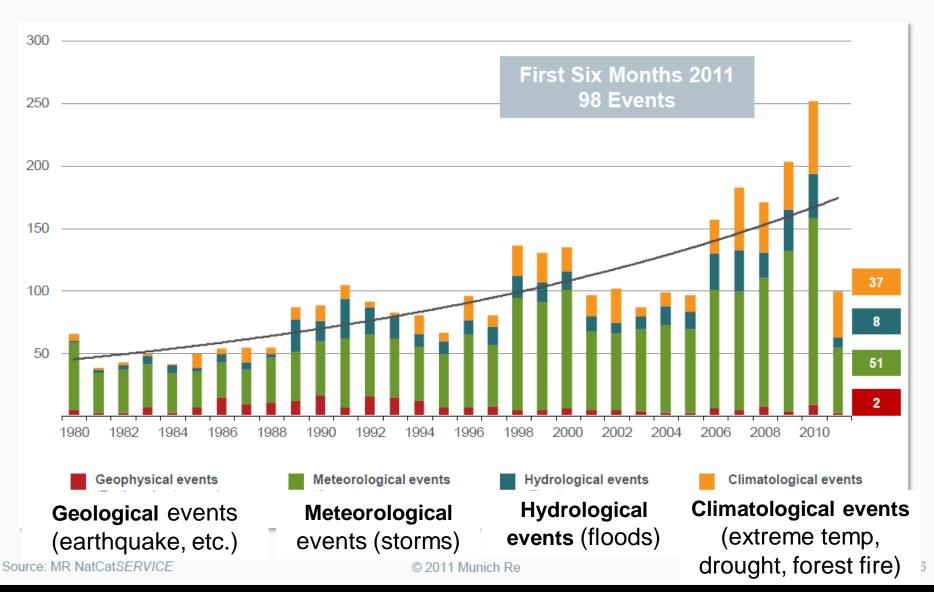
Fossilized organic material is depleted of ¹⁴C. Burning fossil fuel will add ¹²C to the atmosphere and lower the ¹⁴C/¹²C ratio.



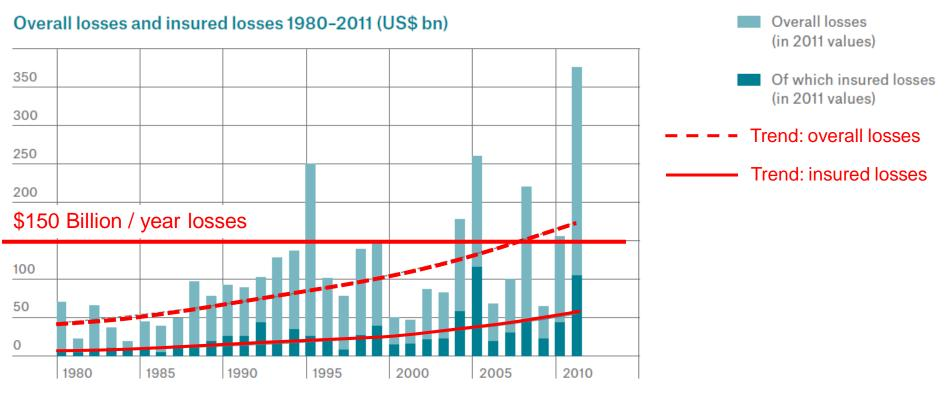
Post 1950 Atmosphere and Surface Ocean Δ^{14} C History



U.S. Natural Catastrophe Update Natural Disasters in the United States, 1980 – 2011 Munich RE Number of Events (Annual Totals 1980 – 2010 vs. First Six Months 2011)



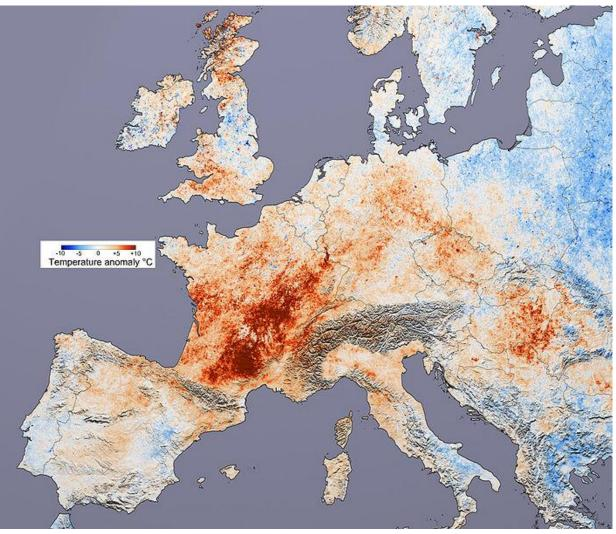
The time average trend of insured *and* uninsured losses is exceeding \$150 Billion/year.



MUNICH RE Topics Geo 2011

Source: http://www.munichre.com/publications/302-07225_en.pdf

Aug. 2003: European heat wave Temperature anomalies reached 10°C 52,000 Europeans died—18,000 Italians (2006 assessment)*



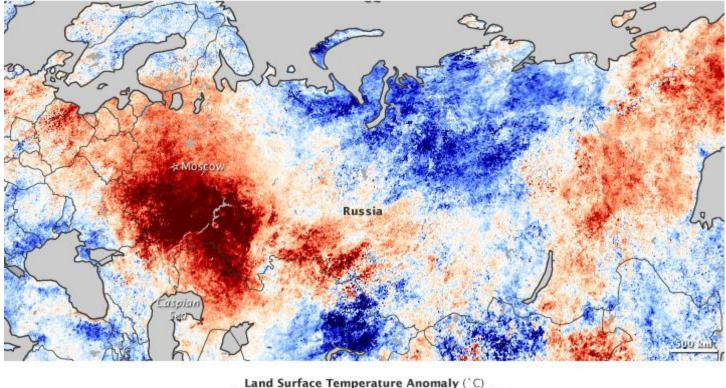
Country	Fatalities
Italy	18,257
France	14,802
Germany	7,000
Spain	4,130
England & Wales	2,139
Portugal	2,099
Smaller countries	4,025
Total of above	52,452

http://earthobservatory.nasa.gov/IOTD/view.php?id=3714

2010: Heat wave centered Southeast of Moscow

Temperature anomalies reached 12°C

10,000-15,000 deaths



0 http://takvera.blogspot.com/2011/10/climate-change-fractional-attribution.html

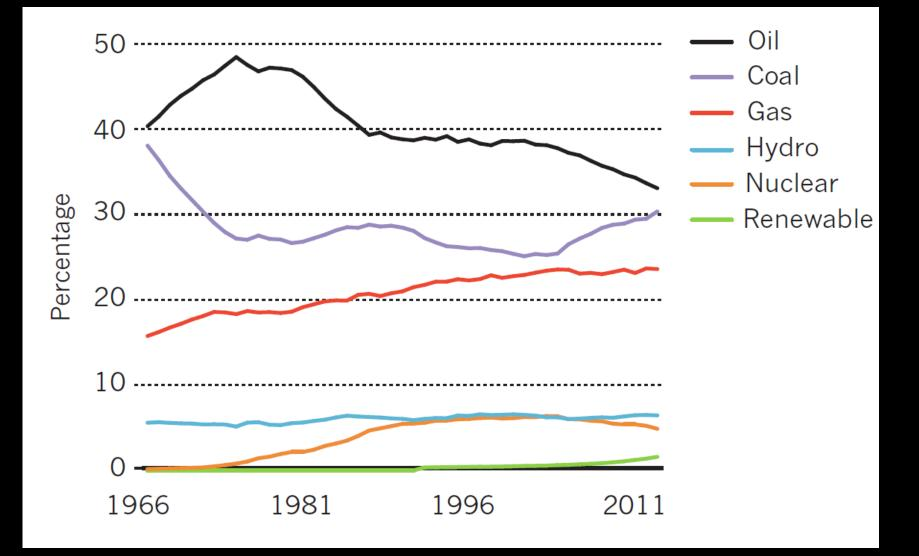
12

-12

Addressing the energy and climate challenge provides an *opportunity* to promote sustainable growth and secure our future prosperity.

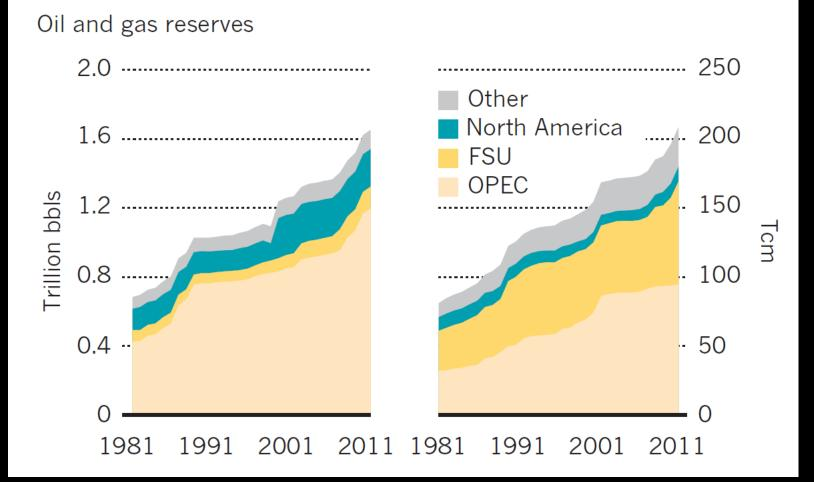
Will the rising price of fossil fuels or the arrival of "peak oil" force us to find alternatives?

Fraction of world primary energy

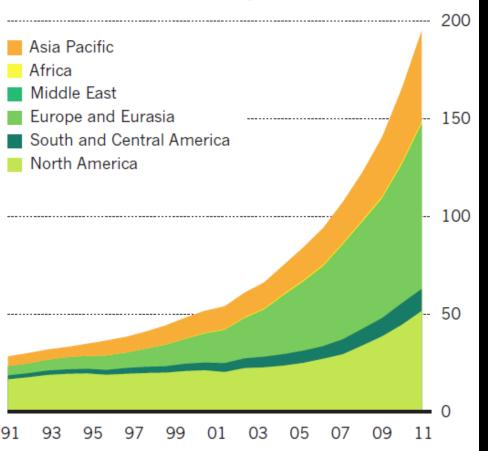


BP Statistical Review of World Energy June 2012 http://bp.com/statisticalreview2012.

Oil and Gas reserves have kept pace with rising demand. (Shale gas and shale-oil reserves not yet included)

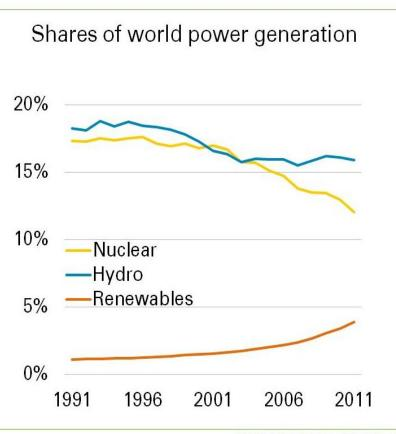


Renewable Energy grew more than 5x from 1991 – 2011.



Other renewables consumption by region

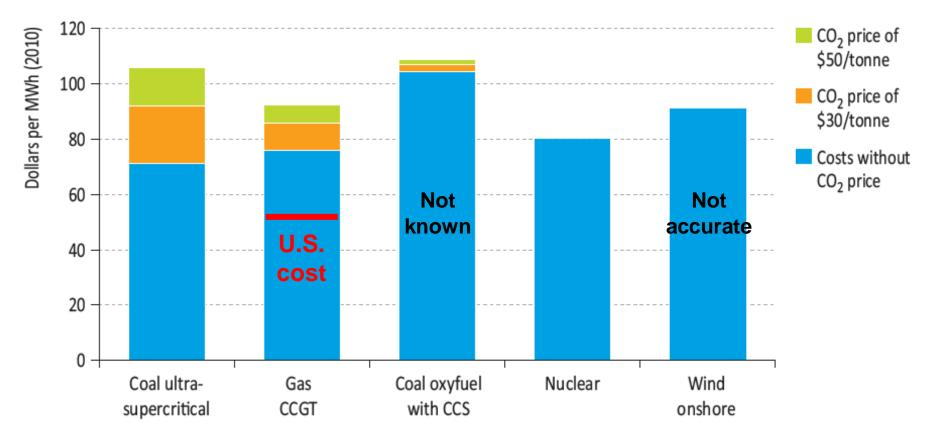
Nuclear and hydro-power declined, so the fraction of carbon-free primary energy remained roughly constant.



BP Statistical Review of World Energy

IEA projection of LCOE of energy

Figure 5.3 • Typical levelised cost by plant type and carbon price* in the OECD in the New Policies Scenario, 2020



*Levelised cost is cost per unit of electricity generation, taking into account all the costs over the lifetime of the asset, including construction, operation and maintenance, fuel inputs and the cost of capital. In the New Policies Scenario, CO₂ prices range from zero to \$30/tonne.



Andy Grove co-founder and former CEO of Intel

Author of "Only the Paranoid Survive: How to exploit the crisis points that challenge every company"



Crisis

Danger



Opportunity

In every Crisis lies the seed of Opportunity

Opportunities for improved technologies

Energy efficiency

Clean energy sources

Opportunities for improved technologies

Energy efficiency

Clean energy sources


Airplanes have become much more energy efficient.



The Boeing 787 uses only 30% of the fuel as the 707.

Improved aerodynamics, engines and materials (carbon composites)


Jet engines have become 50% more efficient since the 1970s. The current engines being designed will have $\sim 12 - 15\%$ higher efficiency



Computer simulations using Argonne National Lab computer resources enabled virtual testing of a turbofan drive gear system.

- 3,000 tons less carbon
- \$1.5M savings/airplane/year
- 50% quieter

New materials and manufacturing methods can change the landscape of energy solutions



Goal: electrolytic reduction of Ti at 475-525° C instead of 3 re-melting steps at 1660 ° C

In 1884, the price of aluminum was \$1/oz and the price of gold was \$20/oz.

Today's prices: AI = 6c/oz $Au \sim $1776/oz$.



Out-of-the-Autoclave Composites

Autoclave (conventional)

Out-of-the-Autoclave





Low-cost Carbon Composites



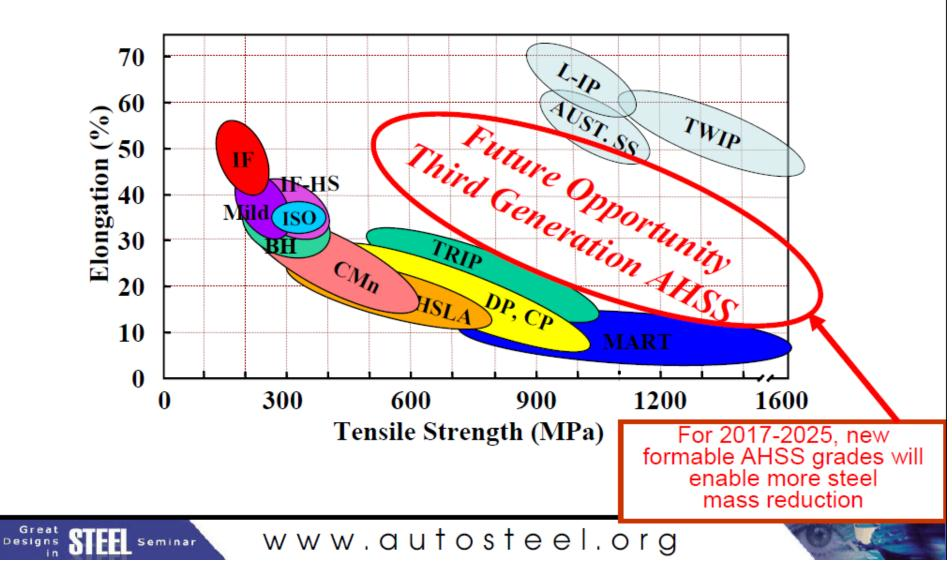
Carbon fiber is ~ 50% of the cost of car bon composites and current fabrication techniques are costly

What if carbon micro/nano tubes can be injected and molded and then "polymerized" after injection?



3rd Generation Advance High Strength Steels

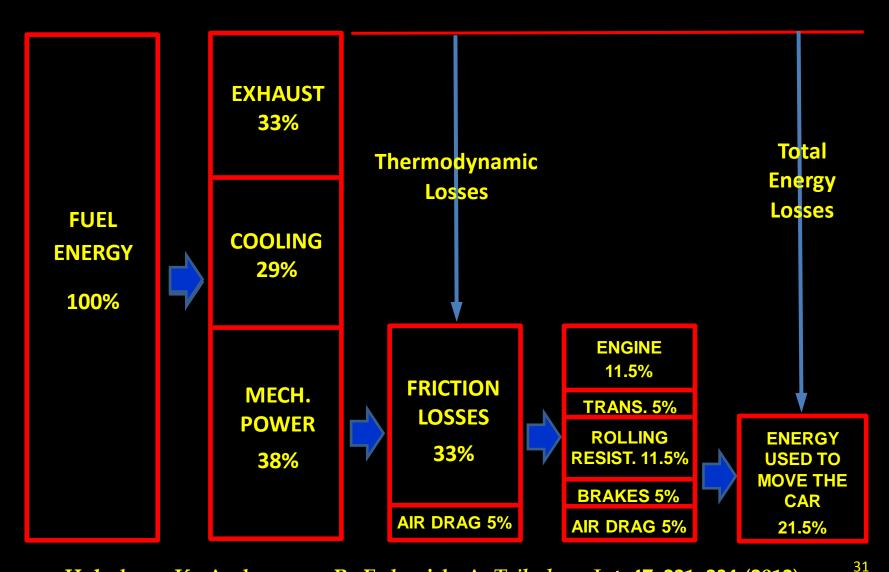
...we are researching a new generation of steels for the future.



We understand the structural changes at the nano- and meso-scale by forming processes, but don't yet have a *fundamental* understanding of how alloying or treatments (extrusion, pressing, pounding) create those properties.

- Electron microscopy (TEM and analytical)
- X-ray scattering
- Neutron scattering
- Scanning probe microscopy

Can computer simulations help us understand the kinetics of metal alloys and design better **manufacturable** materials? Global energy consumption due to friction in passenger cars Friction can be reduced by ~20% in the short term and ~60% over a longer term (15–25 years).



Holmberg, K., Anderssona, P., Erdemirb, A. Tribology Int. 47, 221–234 (2012).

Applying HPC aerodynamics used in aviation to trucks







BMI Corp. applies aerospace methods to streamline the undercarriage of long-haul trucks




- The original UnderTray system reduces drag by 12%. The new UT-1 system can be installed by 1 person in 1 hour. Cost < \$1,000 with bulk order.
- Fuel efficiency increase: 5.5–10% increase in fuel efficiency, depending on model installed.
- Average long-haul trucks are driven ~ 100,000 miles a year. At \$4/gal. the trucker saves ~\$3,400 - \$7400 /year.






The VW Jetta TDI has 140 hp, 236 ft-lbs of torque, 795 mile range, and a highway EPA rating of 43 mpg



Ford 1.0-litre, 3-cylinder turbocharged engine 118 hp, 125 lb-ft torque from 1,300-4,500 rpm and 147 lb-ft on over-boost. The engine block has a footprint of an 8.5 x 11 sheet of paper.

An additional 25% improvement in gasoline engines is possible with higher octane fuels.

A better understanding the internal combustion engine has led to the computer design of a Cummins diesel engine





Electric vehicles

Tesla Model S, Nissan Leaf, Ford Focus, others

Plug-in hybrid electric vehicles

Chevy Volt, Fisker, Prius Plug in, others



Energy Densities of Competing Batteries

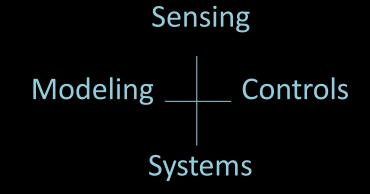


Large Companies


Startups

ARPA-E's AMPED PROGRAM

Approx. \$30 million for disruptive innovation in battery management



Program Director: Dr. Ilan Gur





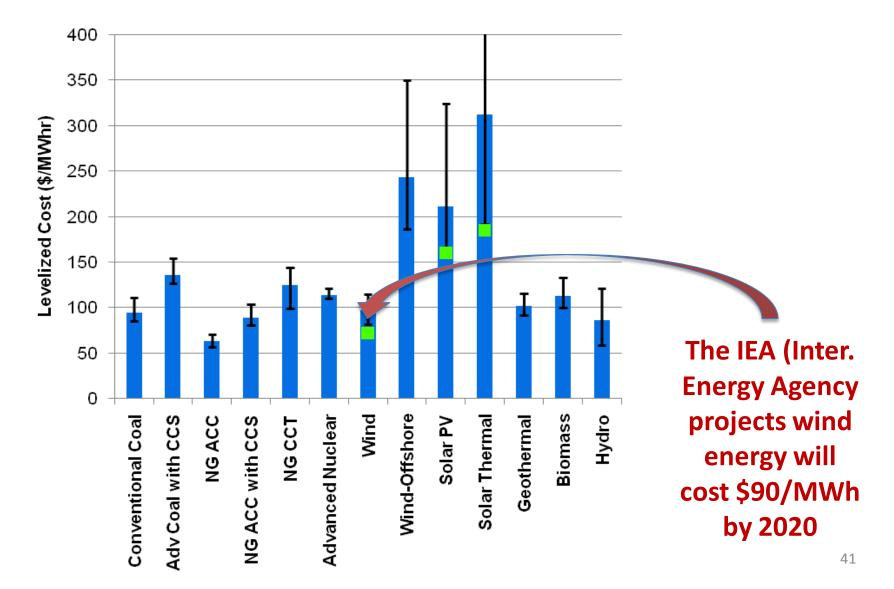
(Material Science, UC Berkeley)

Opportunities for improved technologies

Energy efficiency

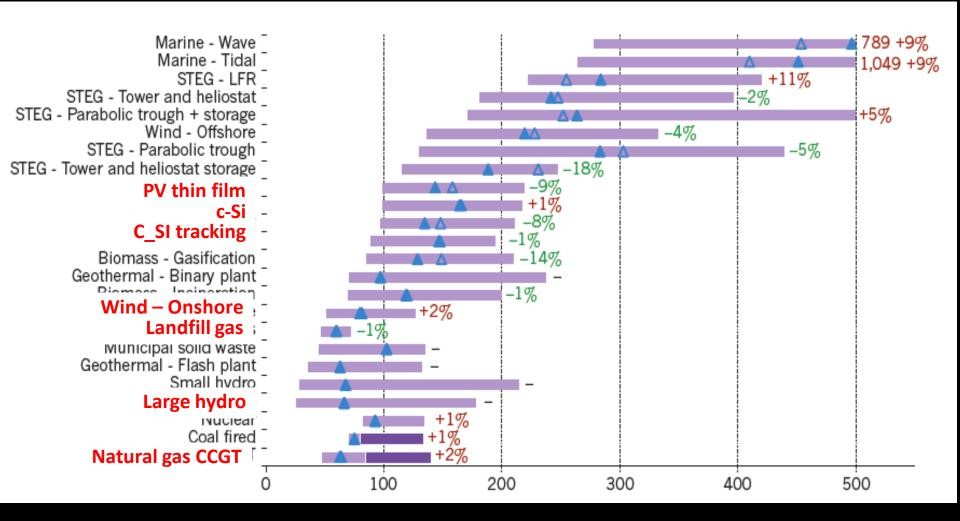
Clean energy sources

U.S. Energy Information Administration (EIA) of the Levelized Cost of Electricity (LCOE) for 2016. (2012 *actual* costs shown in green)

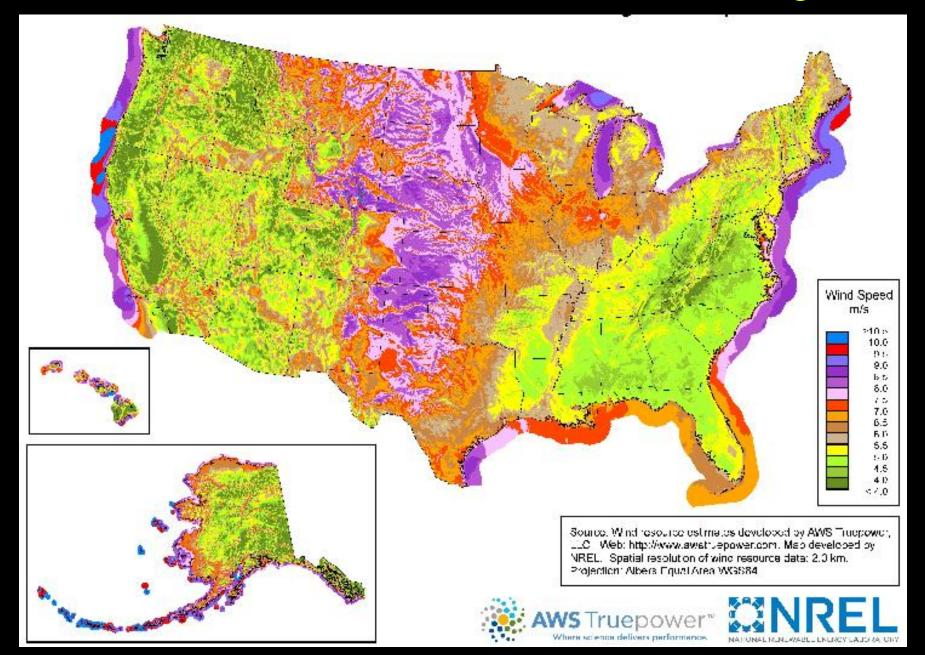


Bloomberg New Energy Finance LCOE for Q3 2012

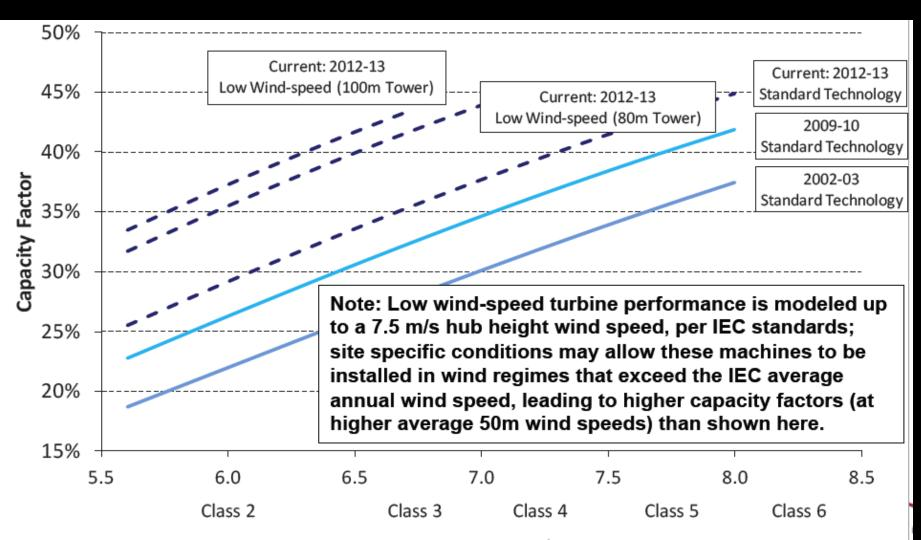
The analysis is based on projects where investment or purchase contracts have been completed. Subsidies such as the PTC (production tax credit) or ITC (Investment tax credit have been taken out.



U.S. Wind Resources at 80 meter tower height



The cost of wind continues to decline due to improved performance in gearboxes, blades, increased size and height, and system engineering



Scaling is size and height improve performance Airbus 380 wingspan: 80 meters Wright Brothers first flight: 37 meters



100 meter wind tower

2.3 MW turbine: 93 meter diameter blades, 115 meters high.

Largest diameter installed wind turbine: 126 meters dia. 45

"One approach to servicing the highest wind turbines is to design cranes that can 'inch worm' themselves up the towers, analogous to the self-lifting cranes used to build tall buildings."





2.3 MW turbine 93 meter diameter blade, 115 meters high. (Off-shore turbines up to 5 MW)₄₆

Power Conversion & Energy StorageTodayFuture




10,000 lbs



100 lbs

And Smart!







Anywhere In the world

\$100/kWh

\$100/kWh

2010: 30% of all electric power flows through power electronics 2030: 80% of all electric power will flow through power electronics

SiC power modules operate at 1200V and 880 amps. (1MW)





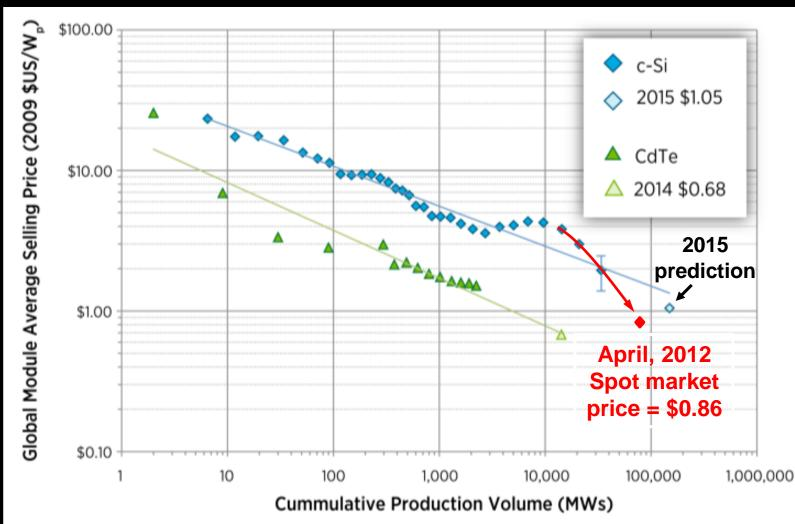
1.2 kV/100A SiC module

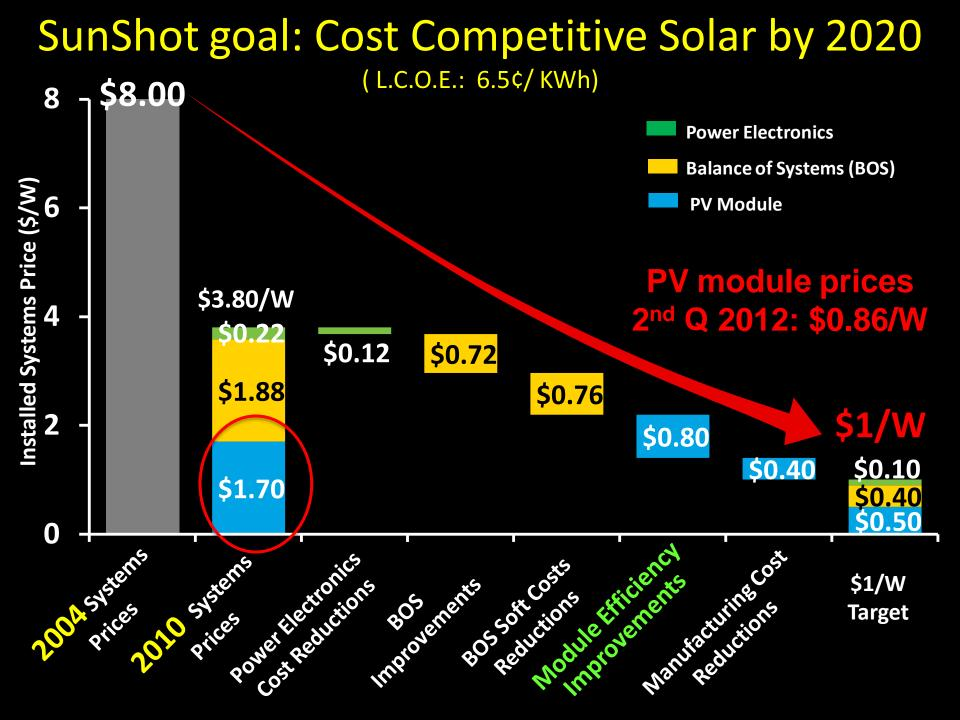
Internal view: 2 80 A SiC MOSFETs and 2 50 A SiC JBS diodes

Latest news is that a > 1 kV, 1 MW *single* SiC transistor has been demonstrated.

Cost of PV modules is dropping below the power law experience curves

Source: (CdTe) First Solar Earnings Presentation, SEC Filings; (c-Si) Navigant, Bloomberg NEF, NREL internal cost models

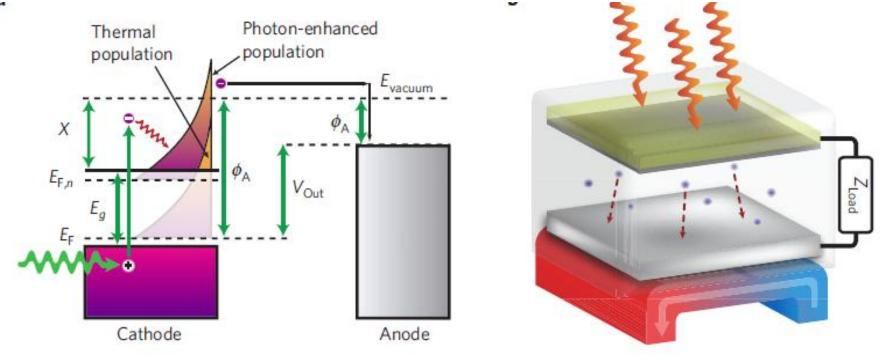




Z-X Shen: "I read the Nature paper by you and Arun with great interest ... I found the statement 'Integrating photovoltaics in a solar thermal absorber may be possible, allowing both approaches to be integrated' very appealing."

Photon-enhanced thermionic emission for solar concentrator systems Nature Materials 9, 762 (2010)

Jared W. Schwede^{1,2,3}, Igor Bargatin⁴, Daniel C. Riley^{1,2,3}, Brian E. Hardin^{1,5}, Samuel J. Rosenthal^{1,5}, Yun Sun⁶, Felix Schmitt^{1,2}, Piero Pianetta⁶, Roger T. Howe⁴, Zhi-Xun Shen^{1,2,3} and Nicholas A. Melosh^{1,2,5}*







Epitaxial growth of single crystal Si on a reusable singlecrystalline silicon template 35 µm thick.

> Proven cell efficiency ~19% 23.5% cell efficiency 22% module efficiency."

Why can't the installation of a PV system on your roof be handled like the installation of a gas water heater?

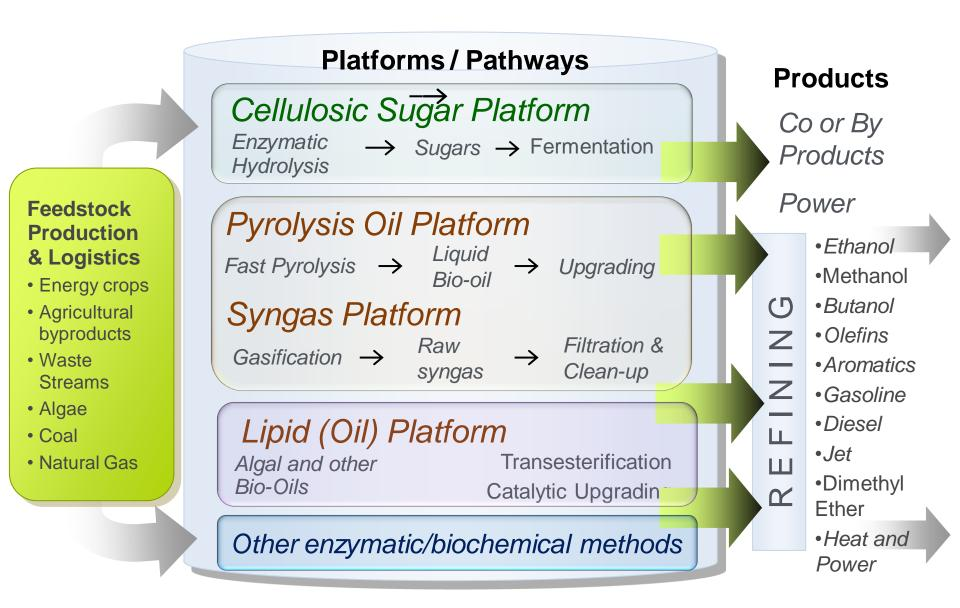


Residential PV in Germany costs ~\$2.50/W Residential PV in the US costs ~\$6/W

Approaches to bio-fuel production

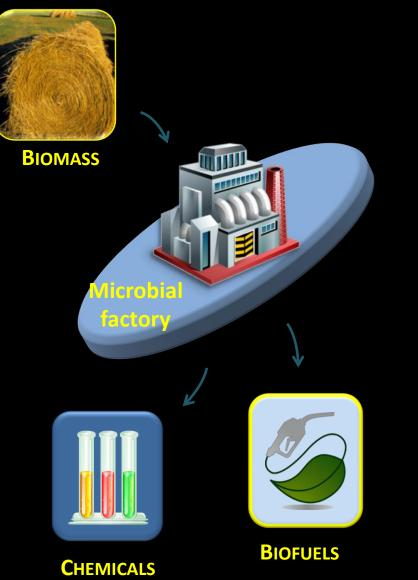
Sugars and starches ⇒ ethanol
Ligno-cellulose ⇒ ethanol
Ligno-cellulose ⇒ drop-in fuels

• Sunlight \Rightarrow biofuels





JBEI-INDUSTRY COLLABORATION: SIMPLE SUGARS AND STARCHES TO DROP-IN FUEL PRECURSORS (AMYRIS)





- •JBEI and Amyris have genetically altered bacteria to make precursors to diesel and jet fuel
- Pilot production facilities are being built in Brazil and Illinois

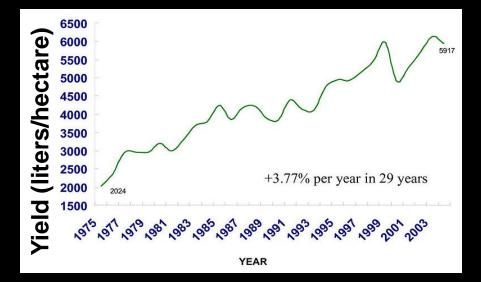


Lowering the cost of biomass harvesting, storage and shipment is a critical issue



Wheat & corn are shipped world-wide at ~\$100/ton prices. Biofuel feed stocks before concentration are less valuable.

Sugar Cane-to-ethanol yield per hectare in Brazil has increased 3x in ~30 years









Leaves are left in the field

Stalks are transferred to larger trucks

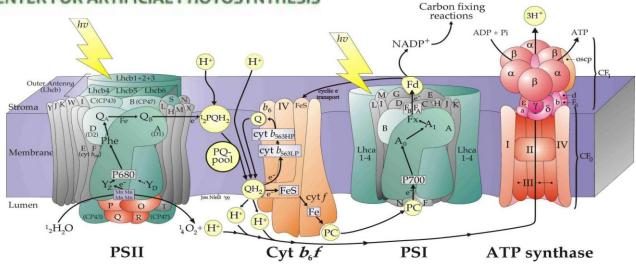
Man first learned to fly by imitating nature

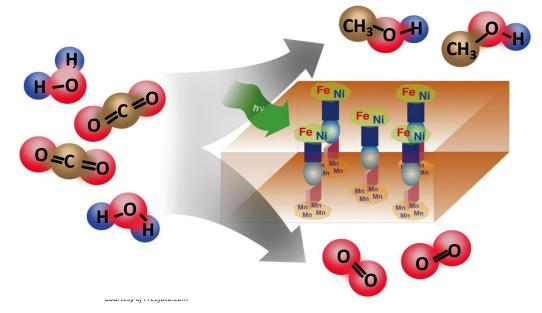






JOINT CENTER FOR ARTIFICIAL PHOTOSYNTHESIS

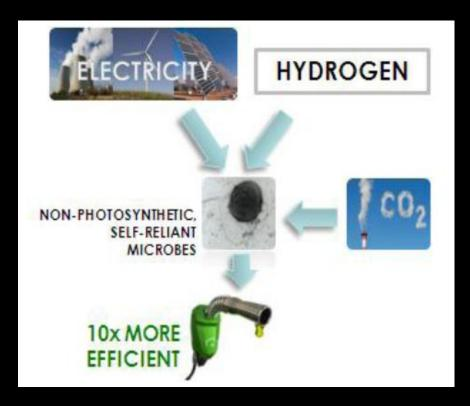




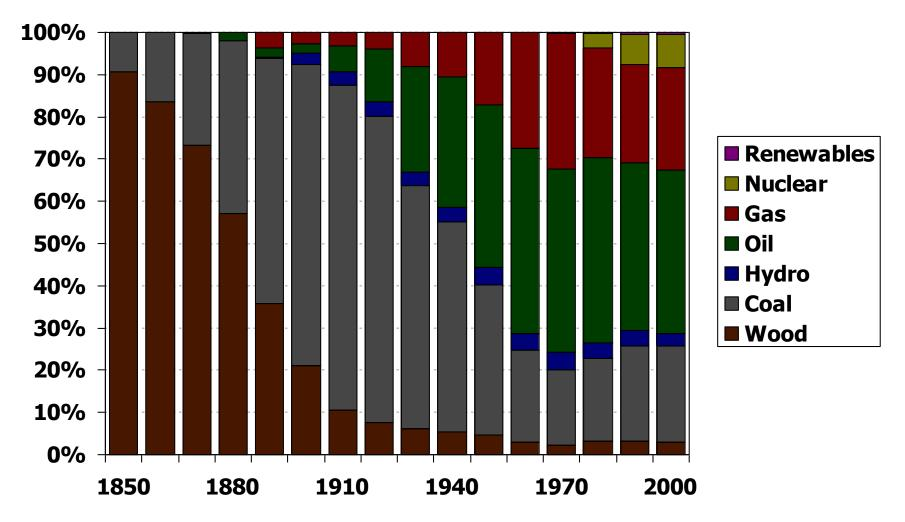




ELECTROFUELS VERSATILE TRANSPORTATION ENERGY SOLUTIONS



Sources of Energy in the US since 1850



Source: EIA

 Our ability to find and extract fossil fuels continues to improve. Economically recoverable reservoirs are likely to keep pace with the rising demand for decades.

"The Stone Age did not end because we ran out of stones" Saudi oil minister Sheik Ahmed Zaki Yamani

 We transitioned to better solutions. The cost of renewable energy is rapidly becoming competitive with other sources of energy. We must accelerate the transition to affordable and sustainable energy that will power economic growth, increase energy security and mitigate the risks of climate change.

On the other hand, "If we don't change direction soon, we'll end up where we're heading".

Earthrise from Apollo 8 (December 24, 1968)



"We came all this way to explore the moon and the most important thing is that we discovered the Earth."

Bill Anders, Apollo 8 Astronaut