2011 DOE Vehicle Technologies Program Review Hydrogen Materials Compatibility for the H-ICE

PI: Stan Pitman Presenter: Kyle Alvine Pacific Northwest National Laboratory 5/10/2011

Project ID # PM019

This presentation does not contain any proprietary, confidential, or otherwise restricted information



Overview

Timeline

- Project start date: FY 06
- Project end date: end FY11
- % complete: 50% (this FY)

Budget

- Funding received in FY10: \$300K
- Funding for FY11: \$100K

Partners

- Westport Innovations
- Ford Motor Co. (FY06-FY09)

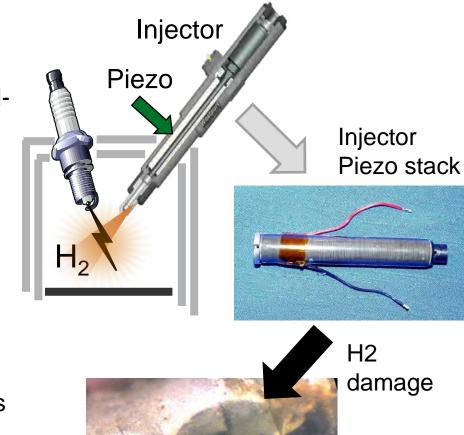
Barriers

- Hydrogen materials compatibility for injector components of H2 internal combustion engine (H-ICE)
 - Piezoelectrics fail in high pressure hydrogen environment

Objectives & Relevance: H2 Materials Compatibility Piezo Fuel Injectors

Challenges

- Non-petroleum based ICE's with higher thermal efficiency are sought
 - Direct injection hydrogen ICE (H-ICE) have demonstrated 45% brake thermal efficiency (Ford 09)
- Gaseous fuels such as H2 can seriously damage or degrade ICE components



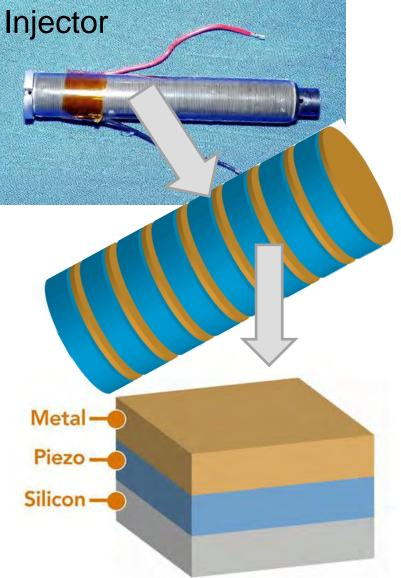
Objectives

- To determine H2 materials compatibility of piezoelectric injectors
 - H2 absorption
 - Degradation/damage
- Evaluate improved materials compatibility through materials selection

Milestones FY11

- M1 Evaluate effects of electrode metal selection on high pressure H2 induced piezoelectric damage with Elastic Recoil Detection Analysis (ERDA) ion scattering technique.
- M2 Evaluate hydrogen damage to piezo/metal stack with SEM including surface diffusion of Pb or other elements.
- M3 Evaluate H diffusion in lead zirconate titanate (PZT) and barium titanate (BTO) with nuclear magnetic resonance (NMR) measurements to act as a check for previous neutron results.
- **M4** Present results and findings at AMR meeting.

Approach: Hydrogen Induced Injector Piezo Damage



Thin Film Samples

H2/Piezo Compatibility

- Evaluate H2/Piezo compatibility
 - Thin films made to simplify system
 - High Pressure H2 charging
 - Surface Damage
 - Blistering, Pb diffusion
 - H2 absorption/diffusion
 - Evaluate different electrode materials



Approach: Materials Evaluation: Piezo & Electrode tests

Samples

- Evaluating different piezoeletrics and electrodes
 - Goal to mitigate H2 induced damage
- Piezoelectrics
 - PZT (PbTi0.5Zr0.5O3)
 - BTO (BTiO3)
- Metal Electrodes: Chosen to span the range of H2 activity.
 - Copper (currently used in injectors)
 - Palladium
 - Tungsten
 - Titanium
 - Aluminum
- Samples charged 1 week, 4,700psi H2


Data from Y. Fukai, "	'The Metal-Hydrogen	System", 2 nd e	ed, Springer (2005)
-----------------------	---------------------	----------------------------	---------------------


Metal	ΔH	$\Delta S/k$	$C^* \sim Exp(\Delta S/k-$
			$\Delta H/kT$)
Al	0.7	-6	4.1 x 10 ⁻¹⁵
Ti (hcp/bcc avg.)	-0.6	-6.5	3.4 x 10 ⁷
Zr (hcp/bcc avg.)	-0.7	-6	$4.0 \ge 10^8$
W	1.1	-5	4.1 x 10 ⁻²¹
Pd	0.1	-7	1.9 x 10 ⁻⁵
Cu	0.4	-6	9.7 x 10 ⁻¹¹
Pb values not found, solubility thought to be negligible.			C is proportional to oncentration

Technical Progress: Piezoelectric Surface blistering


- H₂ charged samples are prone to blistering
- Materials Dependent
- Pb surface diffusion also evident







W/PZT surface



Technical Progress: Piezoelectric Surface blistering Preliminary Results

- Blistering caused by absorption of H into metal or piezo
 - Ruptures surface during decompression
- Materials dependent
 - Cu, AI, W, Pd on PZT all exhibit varying degrees
 - Cu, Pd, W on BTO also exhibit blistering (Al, Ti on BTO not tested yet)
- Pb migration from PZT may increase blistering
- Calculations indicate that most metals mix with Pb

$$\Delta H \sim -P\left(\Delta W_f\right)^2 + Q\left(\Delta n_{ws}\right)^2$$

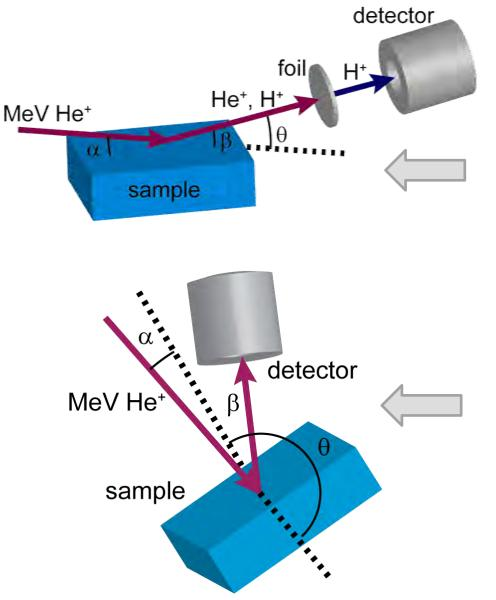
Wf = work function Nws = Wigner-Seitz electron density

	W _f	ΔW_{f}	N _{ws}	ΔN_{ws}	ΔH
			x10 ²	x10 ²	[arb.]
Al	4.3	0.1	2.2	0.9	8e-5
Pb	4.2	0	1.3	0	0
Cu	4.7	0.45	3.6	2.3	4e-4
Ti	4.3	0.2	2.7	1.4	2e-4
Pd	5.1	0.9	3.7	2.4	2e-4
W	4.6	0.4	4.8	3.5	1e-3

 $P/Q = 4.4 \times 10^{-4} (electron/(au)^3)^2/V^2$ • Δ H overall scale is arbitrary here Miedema, J. Phys. F: Metal Phys., 1973

Approach:

PZT Hydrogen Absorption (Ion Scattering-ERDA/RBS)



ERDA

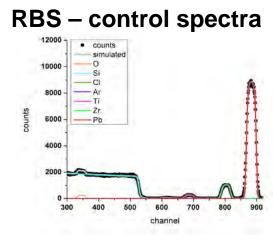
- Very few techniques can measure hydrogen content
- Elastic Recoil Detection
 Analysis (ERDA) ion scattering
 is very sensitive to hydrogen
- Hydrogen depth profiling of charged and control samples

RBS

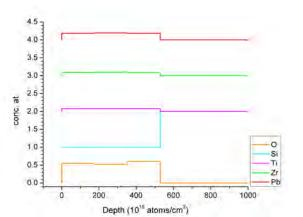
- Rutherford Backscatter
 Spectrometry (RBS) used to
 probe heavy element diffusion
- Diffusion of heavy elements can damage piezo or cause shorts

Technical Progress: RBS/ERDA results – Bare PZT

- RBS gives heavy element depth profile
- ERDA yields hydrogen depth profile

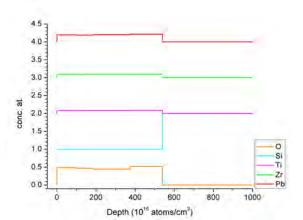


RBS – control profile

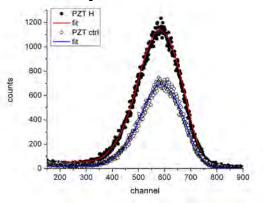


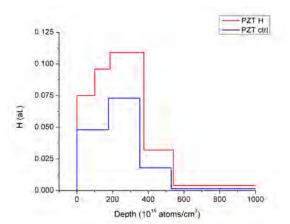
H2 charged spectra counts simulated 0 10000 8000 TI counts Zr 6000 4000 2000 500 600 800 300 400 700 900 channel

H2 charged profile



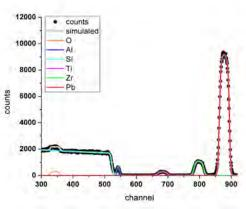
ERDA spectra





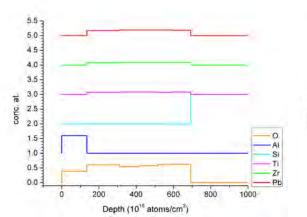
Technical Progress: RBS/ERDA results – PZT/AI

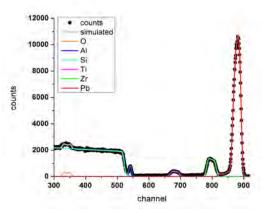
- PZT/AI shows high amounts of absorbed H2
- Pb/AI surface mixing is inconclusive with RBS



RBS – control spectra

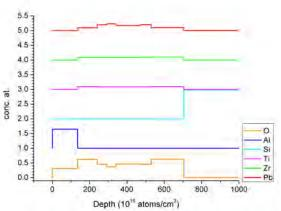
RBS – control profile



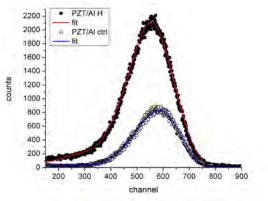


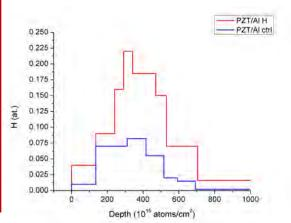
H2 charged spectra

H2 charged profile



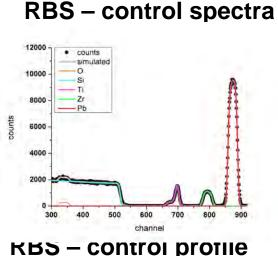
ERDA spectra

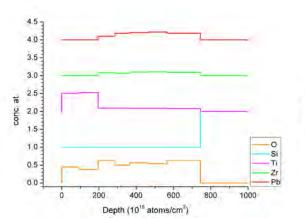




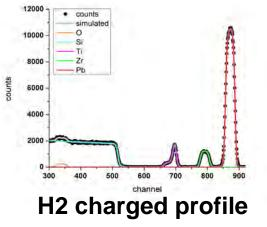
Technical Progress: RBS/ERDA results – PZT/Ti

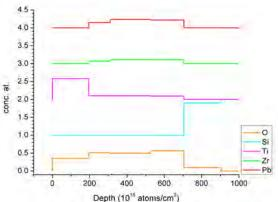
- Little difference in H2 absorption between control and charged
- Pb/Ti surface mixing is inconclusive with RBS



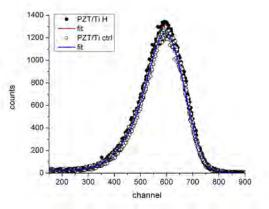


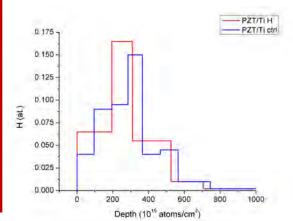






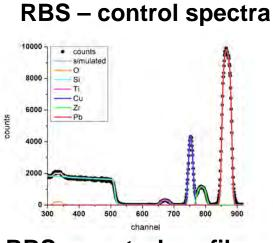
ERDA spectra



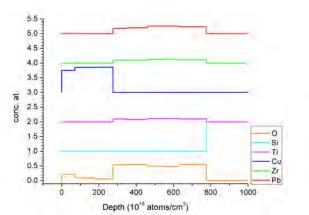


Technical Progress: RBS/ERDA results – PZT/Cu

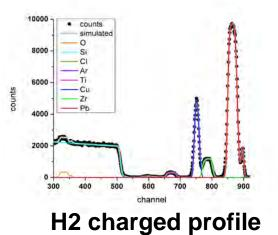
- Slight increase in H2 after charging
- Pb/Cu mixing is evident

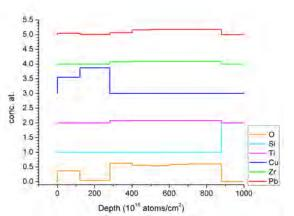


RBS – control profile

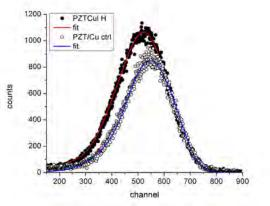


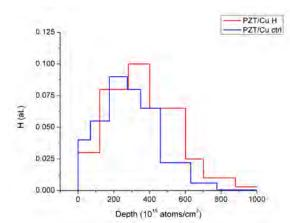
H2 charged spectra





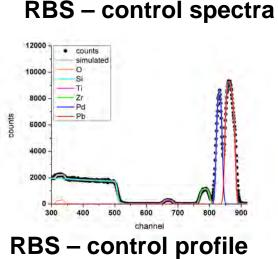
ERDA spectra

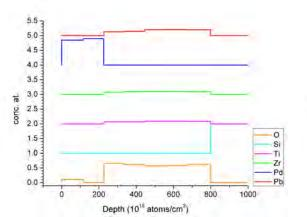




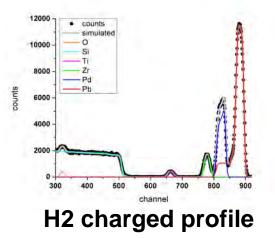
Technical Progress: RBS/ERDA results – PZT/Pd

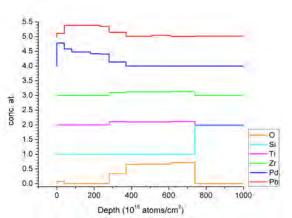
- Large increase in H2 absorption
- Pb/Pd mixing occurs



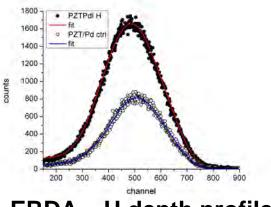


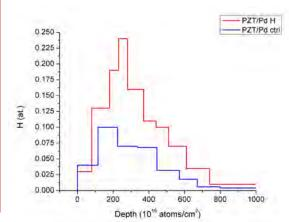
H2 charged spectra





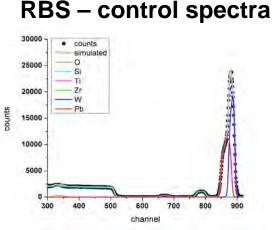
ERDA spectra



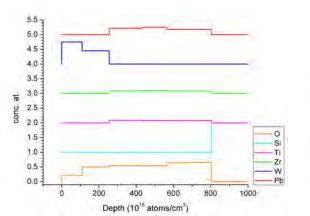


Technical Progress: RBS/ERDA results – PZT/W

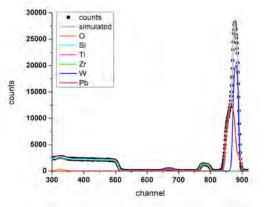
- Small increase in H2 absorbed
- Some Pb/W mixing occurs



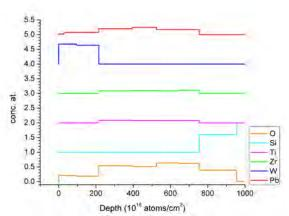
RBS – control profile



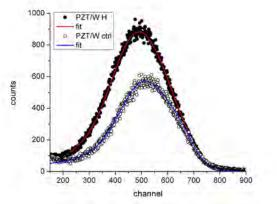
H2 charged spectra

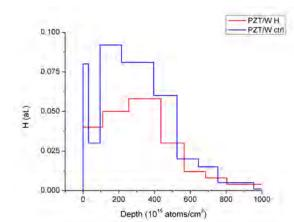


H2 charged profile



ERDA spectra





Technical Progress: Discussion of RBS/ERDA results

- RBS data indicates that Pb/metal mixing occurs in the PZT/W, PZT/Cu, PZT/Pd systems. Data for PZT/AI and PZT/Ti are inconclusive. RBS for BTO samples is planned.
- Preliminary SEM/EDX supports the RBS data showing that Pb does come to the surface in the PZT/W, PZT/Cu to form a segregated surface phase. The same is true for PZT/AI. SEM/EDX is planned for the remainder of the samples, including BTO/metal samples.

Sample	Control H	Charged H	Difference	Pb mix
PZT	8 at. %	11 at. %	3 at. %	NA
PZT/AI	8 at. %	20 at. %	12 at. %	Yes
PZT/Cu	9 at. %	10 at. %	1 at. %	Yes
PZT/Ti	14 at. %	16 at. %	2 at. %	No?
PZT/W	6at. %	9 at. %	3 at. %	Yes
PZT/Pd	9 at. %	24 at. %	15 at. %	Yes

Technical Progress: Piezoelectric Hydrogen Compatibility

- Piezo injectors are subject to hydrogen poisoning and damage due to high pressure hydrogen uptake.
- We have evaluated high pressure hydrogen uptake as a function of electrode material and find that for PZT that the largest uptake (vs. control) was in the order of Pd> Al> W> Ti> Cu. The highest overall H concentration was as follows: Pd>Al>Ti>Cu>W.
- Nearly all metal layers showed blistering or surface diffusion of Pb into the electrode with the possible exception of Ti, though Ti has high levels of absorbed H. This Pb surface diffusion was especially noticeable for Cu, Pd, and W. Similar measurements on BTO/metal stacks are planned.
- Additional work is planned to determine the best materials choice for high pressure hydrogen based on Pb migration, blistering damage, and hydrogen absorption.

Collaborations

Pacific Northwest National Laboratory

- Project funded by DOE Vehicle Technology Program
- PNNL is a multi-program DOE National Laboratory
- Hydrogen Piezoelectric degradation testing

Westport Innovations

- Industrial partner
- Work on improved barrier coatings for actuators
- Supply actuators for Ford Motor Co. test cells
- Providing industrial perspective and consultation

Proposed Future Work

Remaining FY11

- Complete evaluation of remaining piezo metal stacks to evaluate H uptake and damage
- Evaluate H diffusion in PZT and BTO powders with NMR

Proposed Future Work

- Evaluate potential polymer hydrogen barrier coatings such as parylene and organosilicate (clay) impregnated epoxies to mitigate H2 absorption and damage
- Evaluate temperature dependent H2 desorption in piezoelectrics to evaluate H2 damage recovery

Project Summary

- Relevance: Improved performance and reliability of fuel injectors for Hydrogen Internal Combustion Engines – non petroleum fueled.
- Approach: Evaluate piezo damage based on materials selection of piezo and electrode material with ion scattering (ERDA/RBS) and SEM.
- Technical Progress: Evaluated Pb diffusion in 5 different PZT/metal systems with RBS. Evaluated H uptake with ERDA in 5 different PZT/metal systems. Looked at surface blistering and Pb surface migration with SEM/EDX.
- Collaborations: Partnered with Westport International and Ford Motor Co. (past years)
- Future work (remaining FY11):
 - Complete ERDA/RBS and SEM damage studies on remaining BTO/metal (5 types) systems
 - H diffusion studies in PZT and BTO with NMR to complement earlier neutron work.
 - Compile report evaluating H2 materials compatibility.