Delphi On-board Ammonia Generation (OAG)

- Design targets
- Delphi OAG Based Exhaust System
- OAG Operating Principle
- Test Set-up
- System Optimization
- Engine Dyno. Testing w/ Delphi Diesel Fuel Reformer (DFR)
- Future Work
- Summary



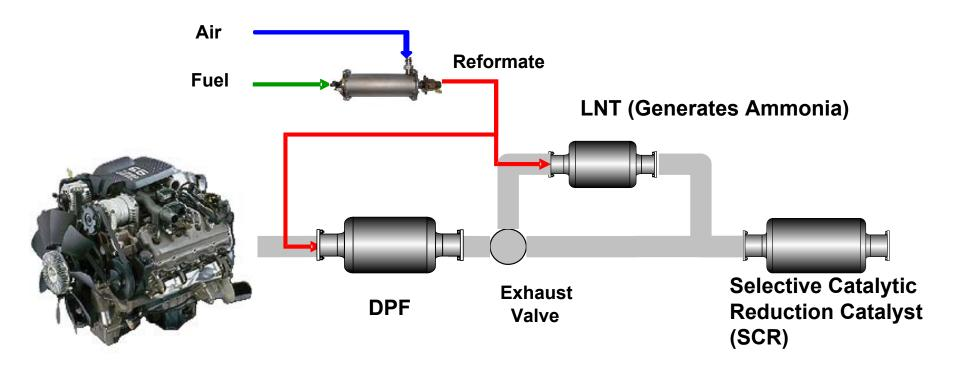
Design Targets

- High NOx conversion
- Wide operating temperature & flow windows
- Low fuel economy impact
- Minimize costs
 - simple
 - minimize use of PGM
- Minimize impact to engine
 - No post injection
 - No throttling
 - Minimal EGR
- No additional fluids
- LD to HD emission applicability
- Low sulfur sensitivity



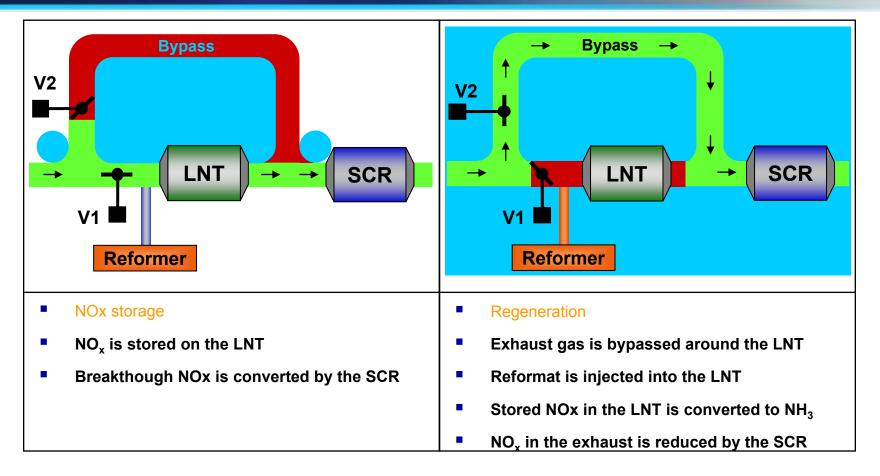
Diesel LD & HD Euro VI / US Tier 2 Bin 5 / US 2010

(On-board Ammonia Generation)





Operating Principle





Application

6.6L GM Duramax

- 68 200+ gms/sec exhaust flow
- Temperature range from 225 to 485° C
- ~2.7 g/kWh NOx
- 7.5L LNT, 120 gms/ft³ Trimetal, aged 16 hrs 700° C in steam
- Bottled Reformate



Optimization Goals

- Maximize NOx conversion efficiency
 - Wide temperature range
 - Wide flow range
- Minimize reformate volume
 - Lower cost reformer system
 - Minimal fuel economy impact
- Maximize SCR volume over LNT for lower costs

6

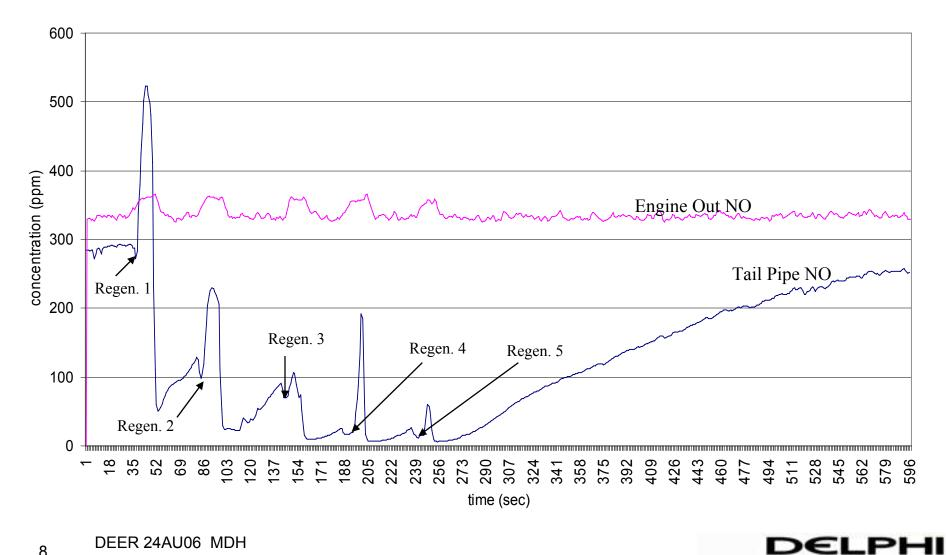


Test Procedure: Concept Evaluation

- Use bottled reformate: 21% H₂, 24% CO, N₂ Balance
- Set engine flow: 2 fixed points:68 gms/sec & 110 gms/sec
- Begin regeneration after tailpipe NOx level stabilizes usually 350-650 ppm
 - switch 3-way valve for flow through the bypass
 - inject reformate
 - return 3-way valve for flow through the LNT
- Wait a specified time interval, then repeat regeneration



Initial Regeneration



DEER 24AU06 MDH 8

Optimization Parameters

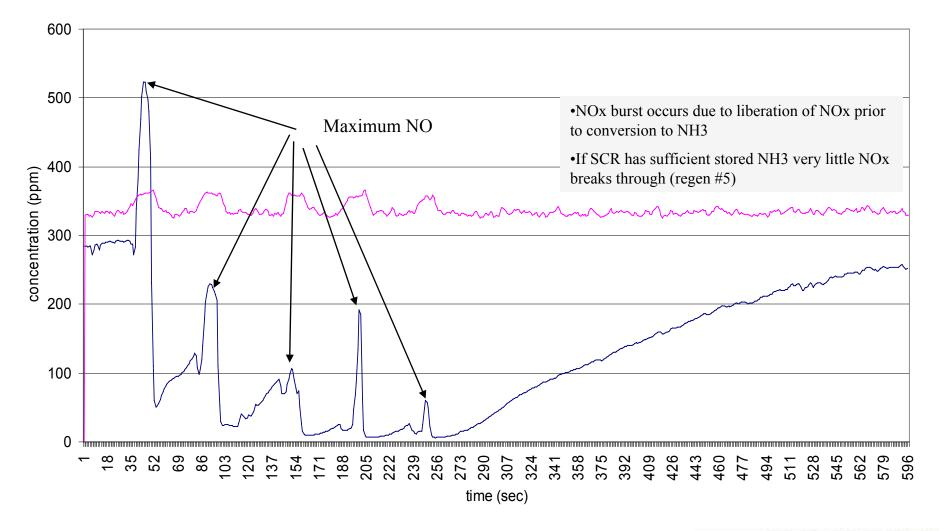
Reformate delivery

- Flow rate
- Flow duration
- Time between regenerations (period)



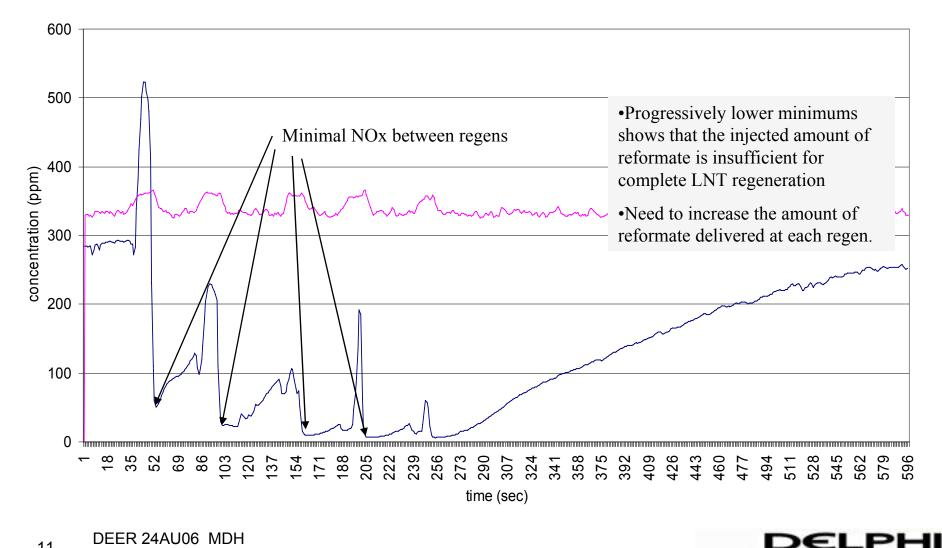


Minimal NOx during regeneration



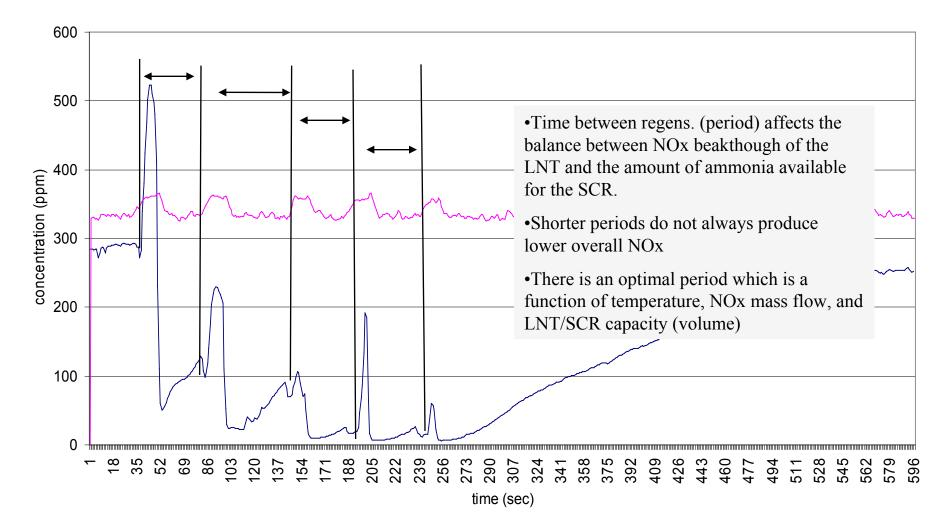


Minimal NOx between regenerations



DEER 24AU06 MDH 11

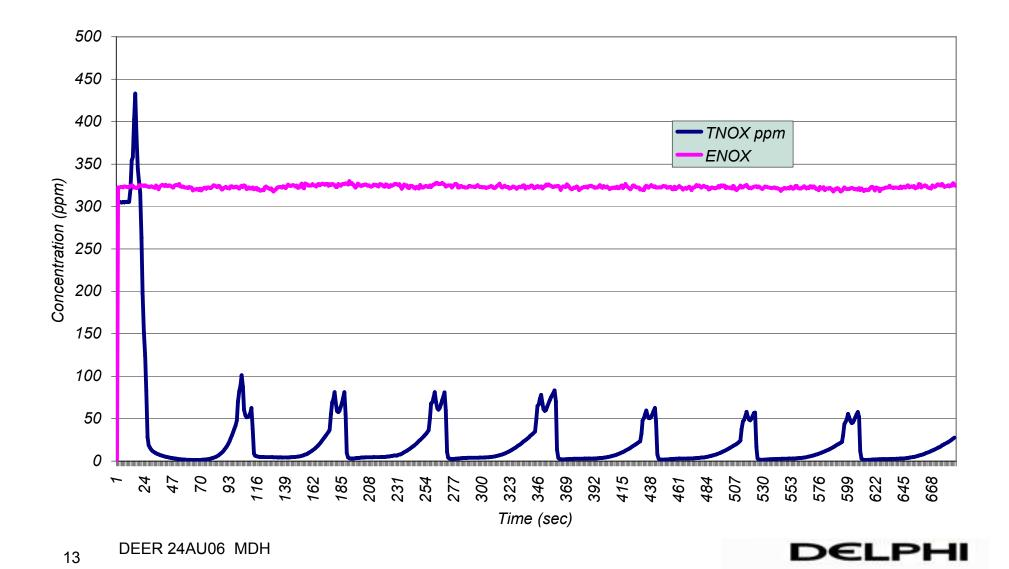
Period between regenerations



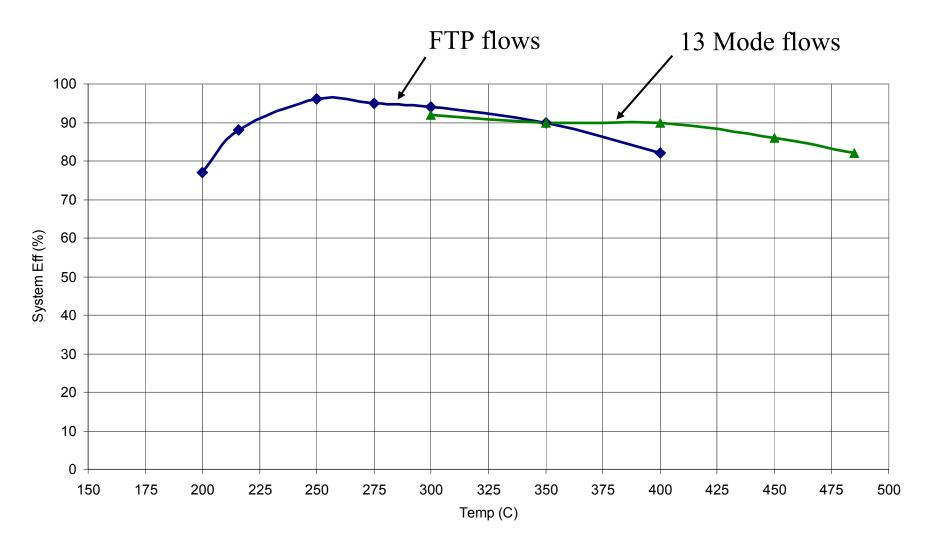
12 DEER 24AU06 MDH



More optimized regeneration



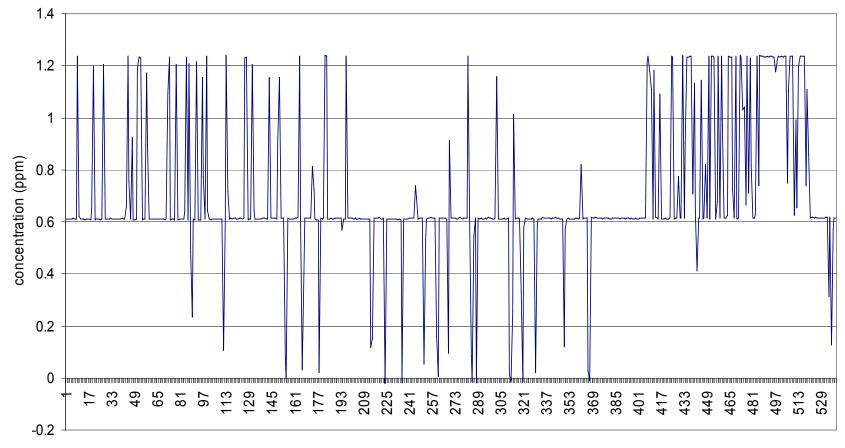
Steady-state System Performance



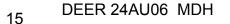
14 DEER 24AU06 MDH

DELPHI

Ammonia Slip 7.5L LNT & SCR (350° C)



time (sec)




DELPHI

Delphi Diesel Fuel Reformer

- Bottled Reformate testing gives a starting point to the Diesel Fuel Reformer (DFR) design performance specifications.
 - 1 to 6 grams/second reformate flow (engine and application specific)
 - Operating in pulse mode up to 15 seconds burst at high flows above 2 g/s
 - Continuous operation below 1.8 g/s
- DFR is "off-line" so as to reduce fuel high fuel consumption rates for "in-exhaust" reforming.
- Allows for flexibility in injection points associated with Particulate Filter regeneration, LNT de-sulfurization, and enhanced cold starting emission performance.



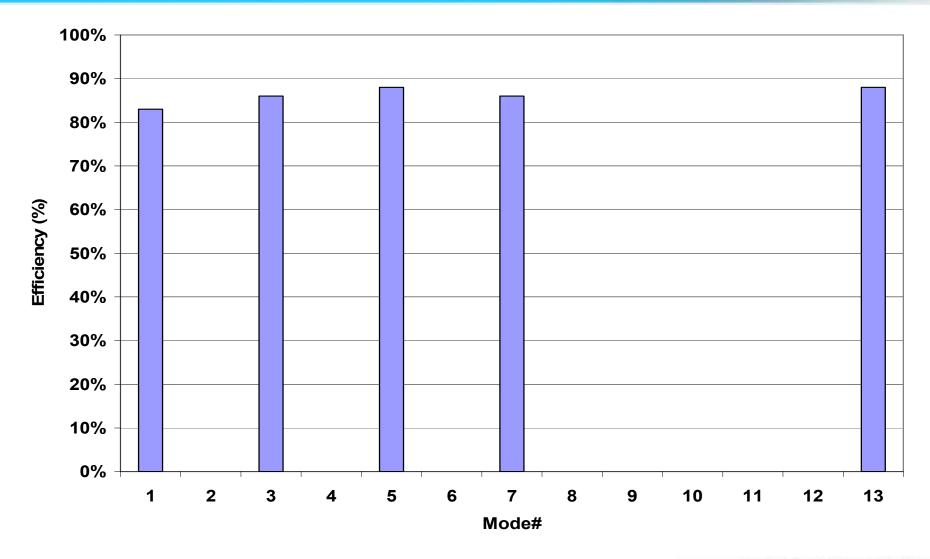
Delphi DFR Dynamometer Site



- 3 Emission Sampling System: Engine, intermediate, Tailpipe
 - HC, CO, NOx, O₂, CO₂
 - Tail Pipe N₂O
- DC Dynamometer
 - Steady States (13 Mode)
 - Dynamic (FTP)



Preliminary NOx Reduction with Reformer: 13 Mode



18 DEER 24AU06 MDH

DELPHI

Future Work

Complete initial 13 Mode Testing

Optimize performance on 13 Mode

- Better reformate scheduling
- Balance between peak exhaust flow and SCR/LNT volumes
- HD FTP Testing

Summary

- On-board ammonia generation gives high efficiencies over a wide range of test conditions
 - Temperature
 - Flows
 - De-sulfurization of LNT in the Delphi OAG can be done less frequently and with lower temperatures so as to minimize LNT degradation.
- The Delphi OAG system can also be used to regenerate a Diesel Particulate Filter (DPF) in a controlled manner so as to enable low cost cordierite use.
- Fuel economy loss is expected to be less than 4% including DPF regeneration.
- PGM costs are minimized
- Very little impact to the diesel engine operation
 - no throttling
 - no post injection
- Lower total exhaust system cost than Urea/SCR based system.



Delphi On-Board Ammonia Generation

Thank you for your attention

