Catalyst Characterization

DOE 2009 Vehicle Technologies Annual Merit Review and Peer Evaluation Meeting

May 21, 2009

Thomas Watkins, Larry Allard, Michael Lance and Harry Meyer; *ORNL*


Krishna Kamasamudram, Alex Yezerets and Cheryl Klepser; *Cummins Inc.*

Sponsored by U.S. Department of Energy, Assistant Secretary for Energy Efficiency and Renewable Energy, Office of Vehicle Technologies Program



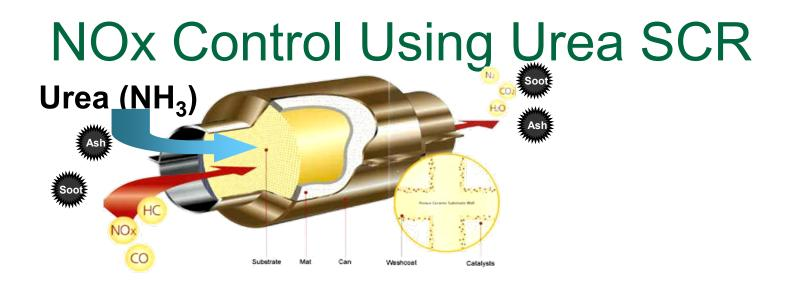
This presentation does not contain any proprietary, confidential, or otherwise restricted information.





MANAGED BY UT-BATTELLE FOR THE DEPARTMENT OF ENERGY

Background: Exhaust Aftertreatment



- FE/Zeolite powder Hydrothermally Aged ex-situ
 - H-beta zeolite (plain, no Fe)
 - As-received-Fe-Zeolite
 - 500, 700, or 900°C for 12 hours in a gas was 10 H₂O, 72 N₂ and 18 O₂ v% with a space velocity of ~ 42,000 h⁻¹.



2 Managed by UT-Battelle for the Department of Energy

Overview

Barriers*

Timeline

- Start: June 2002
- End: Sept. 2009
- 95% complete (36 mo. renewal in process)

Budget

- Total Project funding
 - DOE-\$2.2M
 - Contractor-\$2.3M
- Funding received:
 - FY08 \$225k
 - FY09 \$103k

3 Managed by UT-Battelle for the Department of Energy

Performance

- Materials degradation/aging
 - Thermal (focus here)
 - Atmospheric
 - Temporal

Targets

 HD diesel engines compliant with 2010 EPA regulations with no fuel penalty

Partner

- Cummins Inc.
- Johnson-Matthey

* FreedomCar and Vehicle Technologies Program, Multi-Year Program Plan 2006-2011, Sept 2006, pp. 3.4-10, 21.

Objective

 The purpose of this effort is to produce a quantitative understanding of the process/product interdependence leading to catalyst systems with improved final product quality, resulting in diesel emission levels that meet the 2010 emission requirements.



Milestones

 Milestone08: Continued evaluation of degradation of commercial zeolite urea SCR catalysts and a model catalyst as a function of operating conditions (temperature, atmosphere, time) in preparation for accelerated aging work.

 Milestone09: Complete evaluation of feasibility of the advanced tools available at ORNL for quantitative analysis of the materials changes underlying the SCR catalyst performance degradation with age.

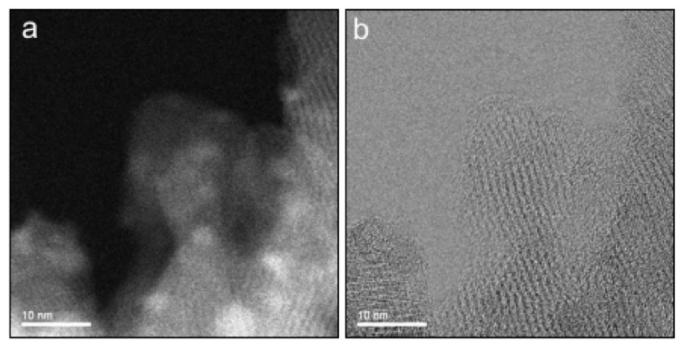


Approach

- Experimentally characterize materials, supplied by Cummins, from all stages of the catalyst's lifecycle: fresh, de-greened, aged, regenerated, on-engine and off-engine, etc.
- Determinations include: crystal structure, morphology, phase distribution, particle size and surface species of catalytically active materials.
- Seek the atomic mechanisms and chemistry of adsorption and regeneration processes
- Seek to understand the thermal and hydrothermal aging processes and other degradation mechanisms throughout the lifecycle of the catalytic material.



No changes observed amongst fresh, 500 and 700°C hydrothermally aged samples using electron microscopy



High-Angle Annual Dark Field Image

• No single Fe atoms or discrete clusters observed


- Bright 'patches' of distributed Fe species evident
- Lattice structure evident

Electron microscopy of the hydrothermally aged samples \leq 700°C was very difficult, even short exposures of the zeolite material to the electron beam resulted in amorphization and often disintegration of the region of interest.

Bright Field Image


Lattice structure of zeolite evident

Numerous changes observed in 900°C hydrothermally aged sample using electron microscopy



High-Angle Annual Dark Field Image

- Facetted regions evident
- Lattice structure evident



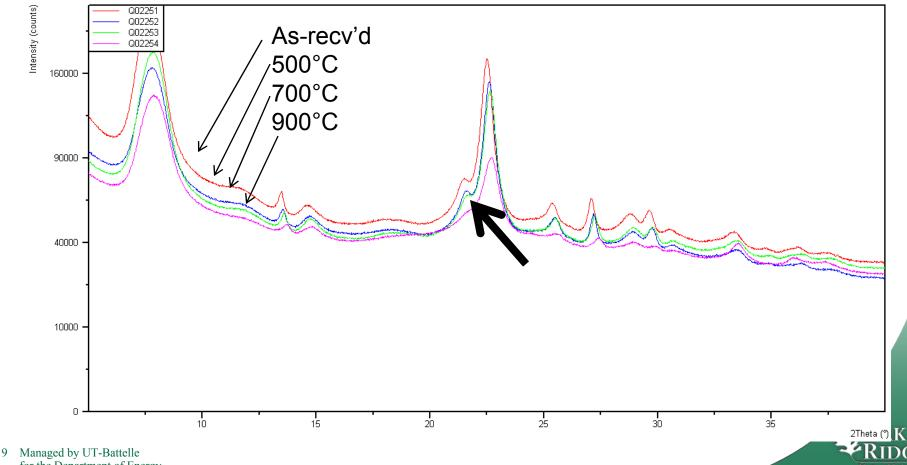
Bright Field ImageLattice structure of facetted region evident

In contrast, hydrothermally aged sample at 900°C was very stable under the electron beam: no material amorphization or disintegration in the region of interest. This indicated that a structural change in the material had occurred.



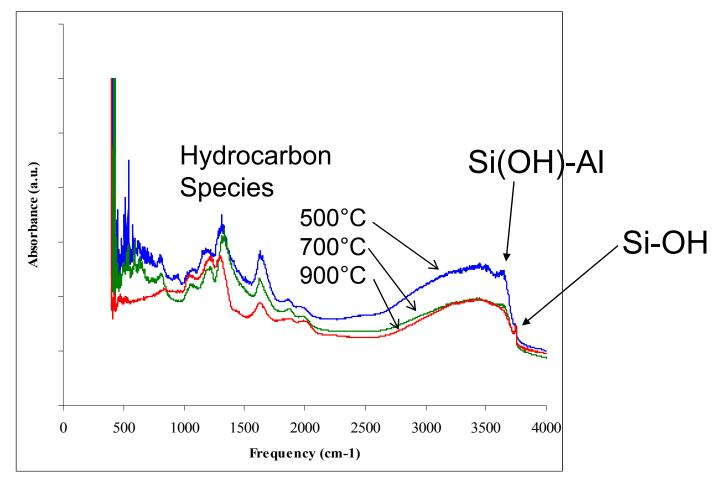
Changes seen only after 900°C with hydrothermal aging via X-Ray Diffraction

 900°C HA: 25% decrease in crystallinity relative to asreceived sample



for the Department of Energy

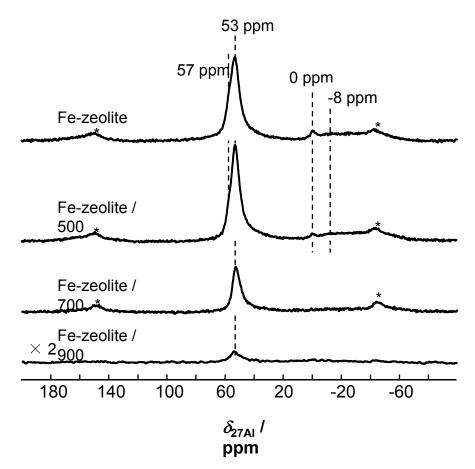
DRIFTS of Fe-Zeolite shows that the lattice is dealuminizing due to hydrothermal aging



- DRIFTS provides vibrational info from the surface and bulk
- Si(OH)-AI peaks decline with increasing hydrothermal aging temperature.

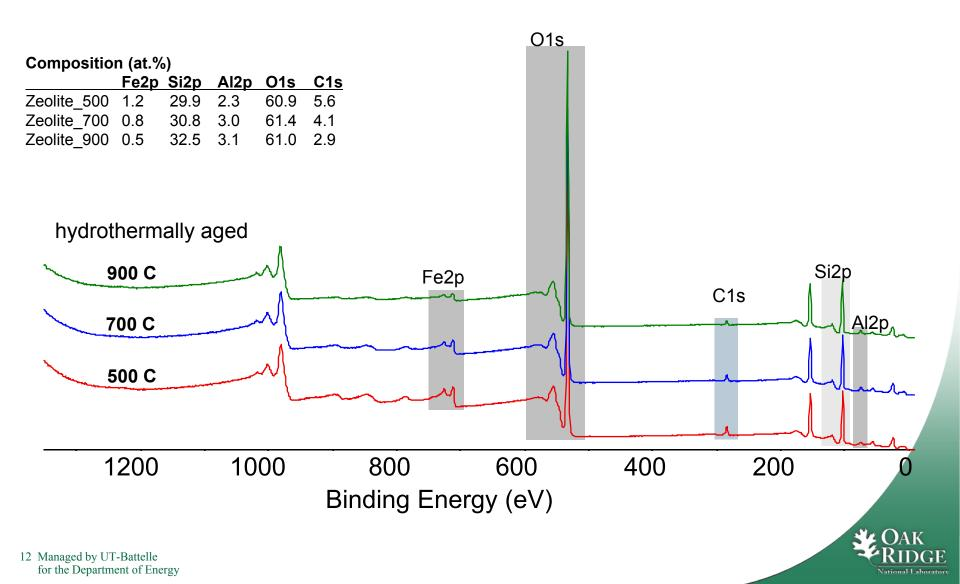


NMR of Fe-Zeolite also shows that the lattice is dealuminizing due to hydrothermal aging

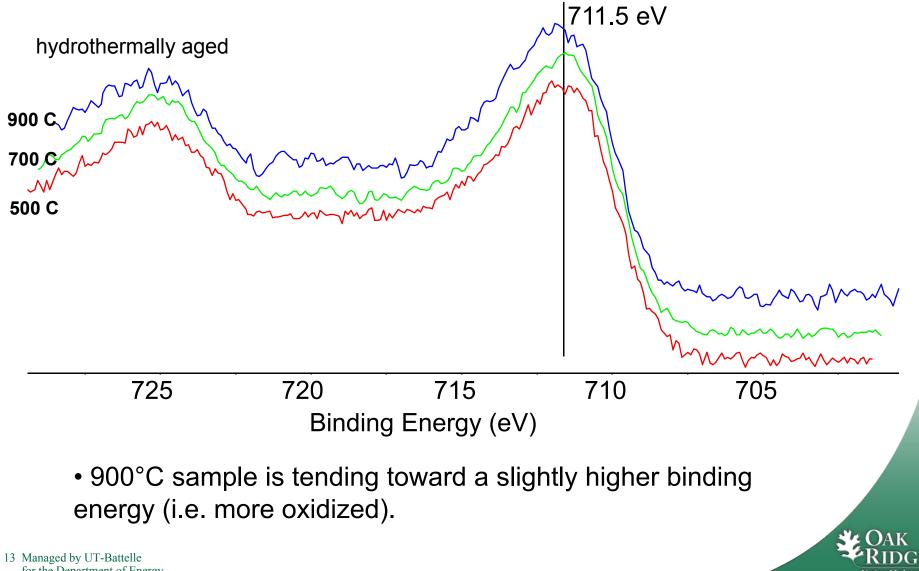


- Most of the AI are tetrahedral (two different AI tetrahedral sites), and a little bit AI³⁺ and AI₂O₃.
- Hydrothermal aging eliminated one tetrahedral site and reduced the other showing that most of the AI is out of the lattice and is probably associated with an Fe center.

X-ray Photoelectron Spectroscopy show that the overall surface composition of Fe Ψ (i.e., peak area) as temperature \uparrow .




Fe 2p core level XPS spectra shows heating does not drastically change the overall oxidation state of the Fe



for the Department of Energy

Future work: Expand in-situ studies with new portable gas manifold



• Testing to begin early summer 2009 after safety approvals.



14 Managed by UT-Battelle for the Department of Energy

Future Work

- Continue characterization of a commercial zeolite urea SCR catalyst subjected to hydrothermal aging for lifetime prediction model input. Focus on understanding the catalyst degradation mechanisms due to hydrothermal aging using the tools developed under this CRADA.
- Begin ammonia oxidation (AMOX) catalyst characterization.
- Continue to characterize the soot, coke and ash formed on the catalyst from different fuels, including biodiesel.
- Assist Cummins to competitively produce engines which attain the required emission levels for 2010 and beyond while maintaining the advantage of the diesel's inherent energy efficiency.



Summary

- XRD, TEM, DRIFTS, NMR and XPS all showed the effect of hydrothermal aging after 900°C exposure.
- Dealuminization was observed with NMR, DRIFTS and XPS as temperature increased.
- Team consensus is:
 - Spectroscopic techniques + NMR provide important information about hydrothermal degradation of Fezeolites
 - XRD and TEM less so
 - Future focus shifting to AMOX catalysts while continuing to support SCR-zeolite work



16 Managed by UT-Battelle for the Department of Energy