Test Protocol for Hydrogen Storage Systems in SAE J2579 and GTR Requirements and Its Effects on Type 3 and 4 Containers

27 September 2010

### International Technical Forum on Hydrogen –Natural Gas Blend fuel

Beijing, China

**Chris Sloane Sloane Solutions** 

## **Development of Fuel Cell Vehicles**

	Prototype Vehicle	Demonstration Vehicle	Low Volume Production Vehicle	High Volume Production Vehicle
Number of Vehicles	≤ 10s	~100s	~1000s	~10,000 - 100,000
Challenge	<u>Learning vehicles</u> : •improve operation •experience fueling •improve reliability	Demo vehicles: • monitor operation • refine fueling • improve durability & efficiency & cost • establish repair/maintenance • feedback vehicle operation & driver experience	<ul> <li><u>Initial production</u>:</li> <li>verify reliability, efficiency durability,</li> <li>expand fueling infrastructure</li> <li>monitor driver expenses</li> <li>feedback to next generation</li> </ul>	
Public Standards & Regulations	Develop best practices product design product efficiency testin product safety testing refueling interface	Refine public standards fueling interface g safety energy efficiency		
Government Role	<ul> <li>Support basic research</li> <li>Support technology development</li> </ul>	Support deploymentDevelop regule(vehicles & safetyinfrastructure) emissiondeployment tomonitorreadiness,efficiency & cost	•	

## **Considerations in Development of Standards / Regulations**

#### \* Performance-based versus Prescriptive

- Performance-based:
  - demonstrate capability to perform under on-road conditions
  - demonstrate safe performance under extreme conditions
  - rapid technology advancement
- <u>Prescriptive</u>:
  - test for known failure modes of earlier technologies
  - project performance under extreme conditions
  - delayed technology advancement

Vehicle Crash Tests are an example of Performance-Based Design Qualification Tests

### Design guidelines versus Safety Design Qualification (Verification) Requirements

#### • **Design Guidelines**

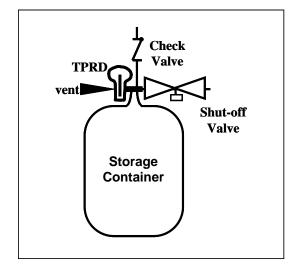
For use by engineeers developing storage systems Guidelines capture safety issues to be considered, FMEA, root cause analysis, environmental factors, safety strategy, material properties and test methods,

analysis and simulation tools, performance requirements

#### **Design Qualification**

For use by engineeers providing final safety qualification testing Test methods capture on-road extreme demand profiles in test conditions Verify safety in a vehicle context

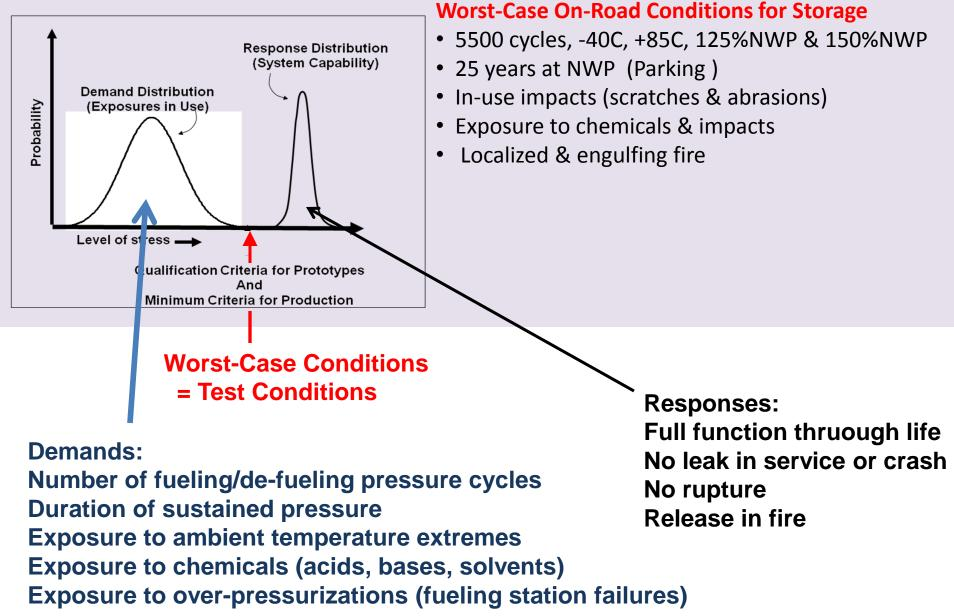
### **Compressed Hydrogen Storage System**



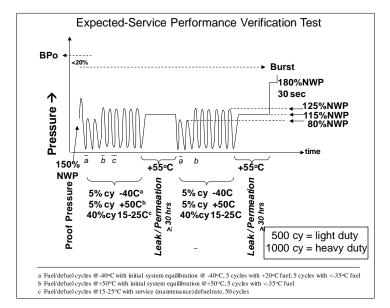
Closures:

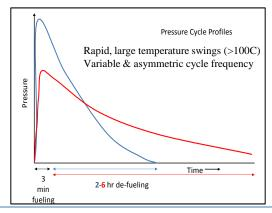
- TPRD = thermally activated pressure relief device
- Check valve prevents reverse flow in fueling line
- Shut-off Valve automatic fail-safe closure valve

#### \* On-road extreme demand profiles

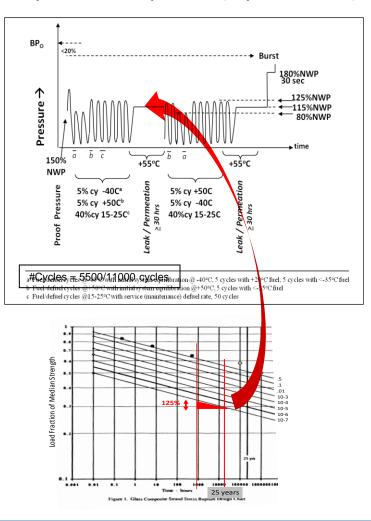


1. Pneumatic sequence ( $H_2$  gas is fluid)



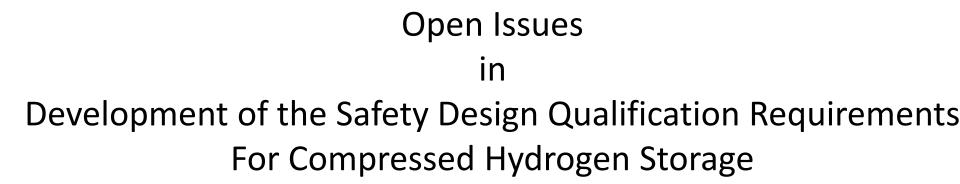


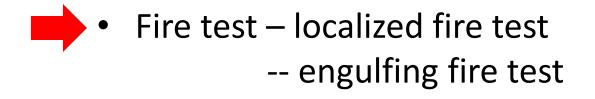
2. Hydraulic sequence (liquid is fluid)



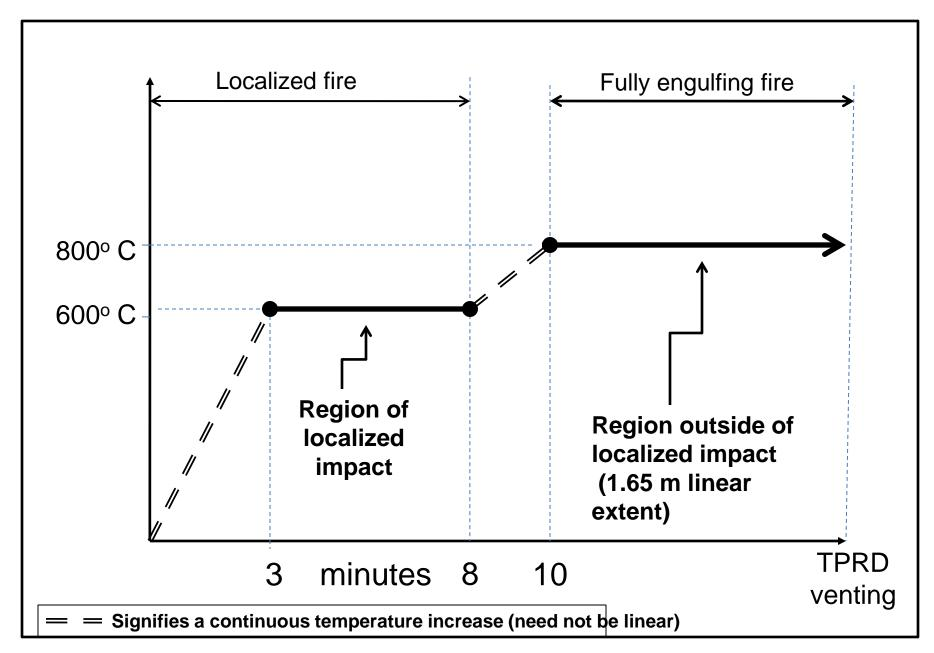
3. Fire Test

- 4. Control of Production Variability
  - -- 3 vessels tested in design qualification -- Leak-Before-Burst
  - -- 3 vessels tested in design qualification -- burst pressure + 10%
  - -- periodic (batch) testing during production



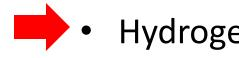


Hydrogen embrittlement



## **Open Issues** in **Development of the Safety Design Qualification Requirements** For Compressed Hydrogen Storage

• Fire test – localized fire test -- engulfing fire test



Hydrogen embrittlement

# Material Compatibility for High Pressure Hydrogen (Embrittlement Resistance)

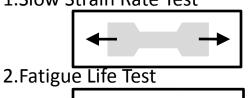


### <u>unrestricted (all tank designs) qualification</u>

#### <u>Accepted Steel alloys</u>:

UNS# S31603 (equivalents include SUS316L, AISI316L, AISI316 and DIN1.4435); all must have  $\geq$  12% nickel composition and  $\leq$  0.1% magnetic phases by volume. No welds

• <u>Accepted Aluminum alloys</u>: A6061-T6, A6061-T62, A6061-T651 and A6061-T6511. No welds • <u>Acceptance of additional alloys</u>: 1.Slow Strain Rate Test





3. Fatigue Crack Growth Test



OR



5500 125%NWP cycles with H2, no leak; 11000 cycles, no rupture; hydraulic qualification modified for H2 crack acceleration