Energy Data Accelerator Stakeholder Engagement

2015 Building Technologies Office Peer Review





Energy Efficiency & Renewable Energy

Erica Cochran PhD, EricaC@andrew.cmu.edu CBEI/Carnegie Mellon University

Project Summary

Timeline:

Start date: April, 2014

Planned end date: April, 2016

Key Milestones:

- Webinar on Stakeholder Engagement strategies: April, 2014
- Checklist for stakeholder engagement: September, 2014
- Case Studies outlining 2 successful city-utility partnerships:
 April, 2015

Budget:

Total DOE \$ to date: \$229,327
 Total future DOE \$: \$170,000

Target Market/Audience:

- All Cities and Utilities interested in whole building data access
- Key stakeholders, e.g. Building owners, BOMA, Energy efficiency advocate groups, Energy Efficiency service providers/vendors.

Project Goal:

- Create materials and provide support to successfully launch and implement stakeholder engagement for municipalities participating in the Better Buildings Energy Data Accelerator.
- Disseminate resources to address the upstream barrier of data access to enable energy benchmarking especially for multitenant buildings.
- Establish clear pathways to key stakeholder engagement by providing replicable, streamlined, and cost efficient whole building energy data access solutions that can be utilized

Key Partners:

- NREL
- ICF
- 20 Cities:

City of Atlanta, GA
City of Austin, TX
City of Boston, MA
City of Cambridge, MA
City of Chicago, IL
City of Chula Vista, CA
City of Columbus, OH
District of Columbia
City of Houston, TX
City of Kansas City, MO
City of Los Angeles, CA

City of Minneapolis, MN City of New York, NY City of Orlando, FL City of Philadelphia, PA City of Salt Lake City, UT

City of San Diego, CA City of San Francisco, CA City of Santa Monica, CA City of Seattle, WA

22 Utilities:

Atlanta Gas Light Company **Austin Energy NSTAR/Northeast Utilities NSTAR/Northeast Utilities** Commonwealth Edison San Diego Gas & Electric Company **AEP Ohio** PEPCO Holdings. Inc. Reliant (an NRG Company) Kansas City Power & Light Company Los Angeles Department of Water Power Southern California Gas Company Xcel Energy Inc. National Grid **Orlando Utility Commission PECO Energy Company** Rocky Mountain Power Questar Gas

San Diego Gas & Electric Company Pacific Gas & Electric Company Southern California Edison Puget Sound Energy



Purpose and Objectives

Problem Statement:

Obtaining whole building data is challenging for building owners when there are multiple tenants with their own utility meters and accounts. This makes it difficult for building owners to achieve their benchmarking goals and energy efficiency objectives.

• <u>This project</u> engages key stakeholders with energy efficiency goals who require resources and proven solutions to obtain whole building energy data to benchmark their facilities.



Among facility managers who have used ENERGY STAR for benchmarking:

70%
have used
ENERGY STAR
to guide
energy
efficiency
upgrade plans

67%
have used
ENERGY STAR
to justify
energy
efficiency
projects



Energy Efficiency & Renewable Energy

Purpose and Objectives

Target Market and Audience:

- Cities and Utilities interested in whole building data access.
- Key stakeholders, e.g. Building owners, BOMA, Energy efficiency advocate groups, Energy Efficiency service providers/vendors





Purpose and Objectives – Impact of Project

Energy Data Accelerator Project endpoint and final products:

- Over 20 City-Utility Partners provide whole building energy data access for at least 20% of the commercial building stock.
- Demonstrate low-cost, standardized approaches for providing energy data for the purpose of whole-building energy performance benchmarking which would be replicated by .
- Develop best practice approaches for reliable and secure utility aggregation of energy data from multiple accounts to facilitate wholebuilding benchmarking while protecting privacy.
- Demonstrate tools that **streamline the transfer of utility bill** data to benchmarking tools.

Stakeholder Engagement Resources (CBEI) Key Barrier: Building owners and local governments seeking whole-building data access often do not have established pathways for engaging their utilities Technical Resources (NREL) Key Barrier: Utility systems generally track energy consumption by meter or account, not by building Policy Resources (ICF) Key Barrier: Utilities are concerned about protecting individual tenant privacy while trying to provide whole-building data to building owners

Energy Data Accelerator's measure of achievement

Near-term (during or up to 1yr. after project):

- **New cities** that were not in the EDA program utilize BTO resources developed as a result of the project's engagement and final products.
- EDA City –Utility Partners become **leaders throughout the country**, disseminate resources, and share best practices.

Intermediate-term (1-3yr. after project):

Whole-building data access becomes standard practice throughout the US.

Long-term (3yr.+ after project):

• Whole building energy performance data drives substantial energy savings throughout the country.



Approach: Key Issues

- Building owners with multiple tenants face challenges in obtaining their whole building energy data
 - CBEI supports the local government, utility, and key stakeholder engagement activities to help identify best practices and solutions that overcome the data access barriers and challenges.
 - Identifying and disseminating best practice solutions for data aggregation.
- There are numerous stakeholders with varied interests
 - CBEI provides resources for successful stakeholder engagement at the city level.
- Communication between Cities and Utilities across the country is a challenge.
 - A partners only website is currently being implemented to disseminate partner only resources and provide a platform for partner interaction.



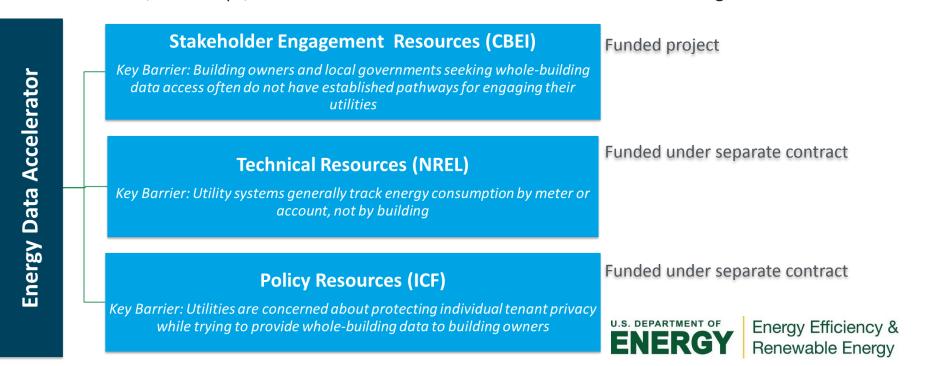
Energy Data Accelerator addresses the upstream barrier of whole building data access. CBEI provides support to address key issues and overcome challenges.



Approach

Project approach includes working with a team that combines Universities and Private Industry (CBEI), a National Laboratory (NREL), and Industry specializing in public policy (ICF)

- Energy Data Accelerator (EDA) addresses data access challenges by overcoming key barriers by providing over 20 City-Utility partners with support and resources in three key areas: Stakeholder Engagement, Technical, and Policy. Weekly team meetings are held between all 3 leads to report progress and coordinate the outreach effort.
- Communication with 20 cities and 22 utilities occurs via email, telephone, webinars, and in-person meetings to collect feedback, identify progress, and provide assistance with whole building data access goals.
- CBEI provides Energy Data Accelerator (EDA) communication and outreach strategies such as webinars, conferences, workshops, and the EDA website to disseminate resources and findings.



Approach: Distinctive Characteristics

- Pairing of the utilities with the city government to create a momentum for overcoming challenges and driving localized solutions to whole building data access.
- Leverage relationships with strategic collaborators and stakeholders to bolster local efforts.
- Provided a *Partners Only Website* to share resources with over 20 City-Utility Partners and provide a platform for peer interaction.
- Open means of communication between the EDA leadership.
- Resolve nation-wide data access challenges by unique partnership between Universities (CBEI CMU, PSU), a National Lab (NREL) and a private company (ICF).
- CBEI team specifically comprises of Architects, Engineers, Energy Modelers, Statisticians, Physicists, which enables them to provide comprehensive solutions.



Progress and Accomplishments

Lessons Learned:

Whole building energy data access required a dedicated partnership with key stakeholders such as the municipality, the utility, building owners of large portfolios, and select professional organizations.

Accomplishments:

- A stakeholder checklist was drafted and revised by the Partners to assist future cities in their data access effort.
- A partners' only webpage developed as a part of the communication outreach strategy to disseminate resources.
- Three Case Studies outlining successful models of cityutility partnerships to demonstrate best practices in stakeholder engagement and whole building data access for upcoming cities. 1 Case Study currently available, 2 scheduled for release in April, 2015.
- Written case study and webinar recording available at: www.energy.gov/BetterBuildings
- Organized multiple conference calls, webinars, in-person meetings, conference presentations, and individual calls to support over 20 city-utility partners and disseminate findings and resources to help them achieve their goals.





Progress and Accomplishments – Checklist



Checklist

DATA ACCESS STAKEHOLDER ENGAGEMENT

The checklist below contains a list of the key stakeholders and activities that an organization could pursue to initiate and coordinate a successful data access stakeholder process.

Step One

Organize a launch meeting/workshop to highlight the importance of data access for building owners to key decision makers and stakeholders and present the case for improved data access for building owners based on the dominant building characteristics in your city/region. As part of the meeting planning process, gain a preliminary understanding of the level of support from local partners such as local associations or utilities.

The catalyst for convening could be related to the creation of a climate action plan, the pursuit of energy efficiency initiatives by the public or private sectors, an exploration of market barriers to project implementation of building performance improvement projects or to understand the legal context of data access challenges and opportunities.



Stakeholders to engage

- Office of Sustainability/Energy Manager,
- Local utilities, electric, gas, and steam where applicable,
- Major real estate owners Major Commercial and Multi-Family building owners and operators,
- Utility Commission, Energy Efficiency service providers/
- Universities and Colleges,
- Energy efficiency advocate groups,
- ▶ Building Owners and Property Manager Associations: both local and national representatives of building owner and property manager trade associations, e.g. Building Owners and Managers Association, U.S. Green Building Council, Association of Energy Engineers. National Apartment Association,
- National experts: U.S. DOE, EPA ENERGY STAR®, Institute for Market Transformation, U.S. Green Building
- City and State Legislative Staff,
- City Council.

Step Two

Organize a follow up meeting with the key stakeholders to present best practices from other utilities/cities that have pursued data access for building owners.

Utilities to feature

- Chicago/ComEd
- New York City/National Grid/New York City Department of Environmental
- Philadelphia/PECO
- Seattle/ Puget Sound Energy
- Washington DC/PEPCO

Learn more at energy.gov/betterbuildings



Step Three

Utilizing the information collected from interactions with key stakeholders in Steps 1 and 2, formulate a longer-term stakeholder engagement strategy for your municipality or region. Review the levels of support from key stakeholders. This strategy includes continuing to convene relevant stakeholders to educate key constituents about the importance of whole building data access and presenting successful examples and solutions implemented by peers. The Better Buildings Energy Data Accelerator resources that address multiple issues and solutions can be used to assist with additional stakeholder meetings.

Topics for the meeting could include:

- ▶ Presentation of solutions from other regions that link whole building data access to improved decision-making,
- ▶ Presentation from other Cities that have pursued data access efforts to support sustainability initiatives,
- ▶ Presentation from federal partners about efforts to leverage data for energy efficiency decision-making,
- ▶ Presentation from utilities who have implemented or are initiating new data access services for building owners,
- ▶ Presentation of best practices from utility commissions who have mandated data access initiatives,
- ▶ Presentation from Building Owners and Service Providers about how they manage and leverage utility data,
- ▶ Typical metering characteristics of the regional building stock,
- ▶ Present examples of how utility data can be utilized to make decisions about building upgrades,
- ▶ Value propositions for Benchmarking Data

As an example of a plan for engagement and data access, below are the timeline and basic agendas from the monthly meetings conducted as part of Philadelphia's effort.

July 2012

September 2012

November 2012

December 2012

▶ Convene First Meeting Discussion of challenges, issues and solutions related to building owner data acces

Examples of solutions from other markets

Impact of benchmarking in Philadelphia

▶ Convene Second Meeting Utility best practices

Policy and legislation best practices

Green Button and Innovative solution providers including EEB Hub

▶ Convene Third Meeting Presentation of initial recommendations

Feedback and discussion

Finalize key next steps

▶ Final Meeting Produce final report and present to Utility Commissioners

Key resources

for regulators:

SEE Action - A Utility Regulator's Guide to Data Access for Commercial Building Energy Performance Building Benchmarking: http://bit.ly/1zpvJuH Benchmarking: http://1.usa.gov/1tTclkW

for utilities:

EEB Hub/IMT - Utilities' Guide to Data Access for


Learn more at energy.gov/betterbuildings

ENERGY



Energy Efficiency & Renewable Energy

Progress and Accomplishments – Case Studies





Perspectives on **Utility Data Access**

and

nergy itable

uce

iding

ols.

ency

35

v cost

ig to

re city.

solar

years.

d in

Local Government: Columbus, Ohio

EDA Partner Utility: AEP Ohio



by 2028.

Columbus aims to meet its

Benchmarking Law & Date

Major Municipality Goals:

Initiate energy data access

Voluntary; not mandated by law

Educate and engage the public on

energy reduction and sustainability.

management for building owners, allowing access to whole-building data

and upload to a Portfolio Manager.

expenditure and motivate reduction.

In the city 2 de oluntary benchmarking to monitor energy

Collect building energy data for

benchmarking and monitoring

sustainability goals through voluntary

participation from commercial and

industrial sectors. Its set a target of

20% reduction in building energy use

BENCHMARKING INITIATIVES & IMPLEMENTATION

Columbus initiated a voluntary building benchmarking program through the Columbus Energy Challenge, introduced to building owners and managers as an incentive program to reduce energy expenditure city-

The Columbus Energy Challenge is free to participate in and teaches building owners and managers how to register and benchmark their buildings using EPA's Energy Star Portfolio Manager, focusing on buildings over 50,000 square feet.

ENERGY DATA ACCESS

Mapping meters to buildings:

Columbus' main utility AEP Ohio does not have an automated system to map meters to whole buildings, other than the case where a building only has a single

Data transfer to Protect of Allering

At this time, there is no automated data transfer system. Instead, data is pulled manually from the commercial and industrial warehouse system. Energy data is provided to building owners through AEP using paper and online bills, or CSV and Excel formats. The data is also available in Green Button format through a

Tenant Consent and Aggregation Threshold:

In order to deliver aggregated whole-building data to a third party in a multi-tenant building with individual tenant meters, AEP Ohio currently requires that each tenant complete an

STAKEHOLDER ENGAGEMENT

Columbus built success by working closely with its key stakeholders and partners:

SOMA: Works with the city to introduce energy data benchmarking programs and incentives .

U.S. Green Building Council: Advocates for green buildings and sustainability in Columbus.

Green Energy Ohio: Promotes economic and sustainable practices in Ohio.

Council Promotes overall environmental health and policies in Ohio.

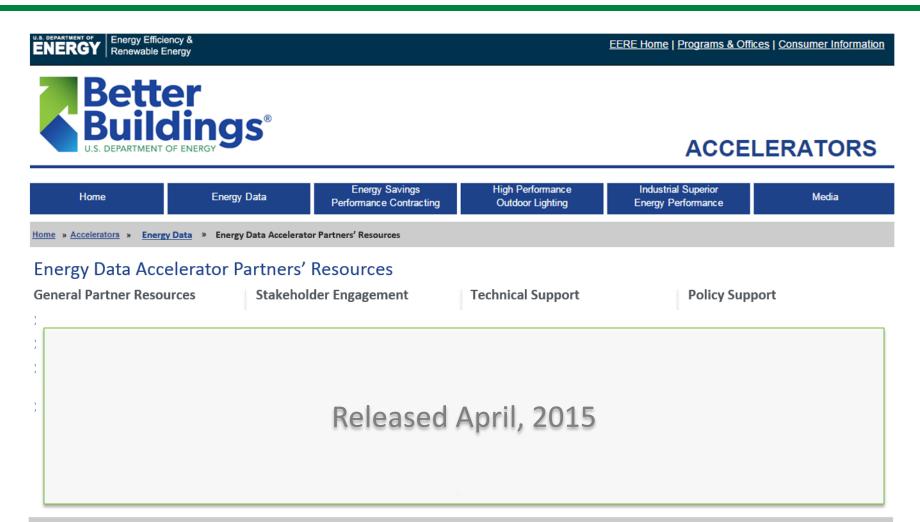
COLUMBUS, OHIO | ENERGY BENCHMARKING CASE STUDIES | 1

environmental rootprint. The program includes

COLUMBUS, OHIO | ENERGY BENCHMARKING CASE STUDIES | 2



Progress and Accomplishments – Webpage



Home | U.S. Department of Energy | Contacts | Web Site Policies | Security & Privacy | FOIA | No Fear Act | USA gov



Progress and Accomplishments: Market Impact

- Commitment from 20 Cities to provide (or have a plan to provide) whole building data to at least 20% of commercial and/or multi-family building owners by the end of 2015. This is documented through frequent engagements and establishing milestones during the 2 year project.
- **20% or more savings** target across the organizations' portfolios.
- Commitment from over 20 City-Utility partners to share strategies that work, substantiated by energy data across the portfolios to arrive at low-cost, standardized approaches for providing energy data for the purpose of whole-building energy performance benchmarking which would be replicated by other cities.
- Created 7 leaders (as of March, 2015) who mentor other partners and cities interested in data access for benchmarking. This accelerates the project's national impact and ensures the continuation of the project's efforts and use of solution sets.
- Stakeholder engagement checklist used by non EDA cities shows the ability of the EDA resources to provide a national impact beyond the over 20 City-Utility partnerships.
- Increased interest in Data Access for benchmarking with 2 non **EDA cities** using resources. Use of resources beyond the EDA Partners strengthens adoption of best practices beyond life of the project. 13





Project Integration and Collaboration

Project Integration:

- Weekly calls with NREL and ICF to decide partners' outreach plans and discuss deliverables progress.
- Held retreat to set the EDA strategy for 2015 and beyond and ensure maximum diffusion of the success.
- Annual Better Buildings summits to bring the city-utility partners together.

Partners, Subcontractors, and Collaborators:

- This project is under the Better Buildings Initiative.
 - NREL leads the Overall EDA initiative and the technical solutions effort
 - ICF focus on the policy solutions effort
 - Over 20 Cities and 22 Utilities seek guidance on stakeholder engagement and milestones & provide feedback on solutions and challenges of data access
- CBEI collaborated with various organizations
 - IMT Collaborate to assist with the ongoing efforts for the City Energy Project
 - National organizations (e.g. BOMA)
 - I2SL Provide feedback on specificities of benchmarking for hospitals and campuses.
 - Multiple building owners with large portfolios.



Project Integration and Collaboration: Communication

CBEI provided the following communication platforms:

- Presented work at Energy Utility Environment Conference (EUEC), San Diego,
 CA, February 17, 2015 and co-chaired the panel on Energy Efficiency and Data
- Presented at the Healthy Urban Infrastructure, Penn IUR, March 25, 2015
- Provided a workshop with >70 participants with a panel focused on ways to make the data capture processes in benchmarking and transparency programs more effective at the Benchmarking and Transparency Solutions workshop, Philadelphia, PA, March 26, 2015
- I2SL Presentation and dissemination of resources, December 16, 2014
- Meetings with 2 non EDA cities to assist with stakeholder engagement activities.
- Resources for the Future, December 4, 2014
- Partners only webpage to provide Partner resources and a secure forum for the Partners to interact.
- Webinar with Partners on stakeholder engagement, April 2014.
- Accepted to present at the BOMA National Conference, June 2015.



Next Steps and Future Plans

- Disseminate resources for over 20 Partners and continue to develop the Communication Strategy to share best practices and solution sets.
- Provide additional BTO resources for best practices and approaches across
 Partners regarding local stakeholder engagement such as Case Studies on
 - Cities with successful data access and stakeholder engagement strategies
 - Stakeholders who are leading data access (Building Owners, Facility Managers)
- Assist in developing the transition post-EDA to ensure diffusion of the whole building data access solutions.



REFERENCE SLIDES



BTO Peer Review (PR)

Project Budget: \$229,327 (BP4) and \$170,000 (BP5)

Variances: None

Cost to Date: the budget year for CBEI is finishing April 30th, almost all of the

budget has been spend as planned.

Additional Funding: Cost share provided by Carnegie Mellon University

Budget History										
	P3 (past) - 4/30/2014		4 (current) - 4/30/2015	CBEI BP5 (planned) 5/1/2015 – 4/30/2016						
DOE	Cost-share	DOE	Cost-share	DOE	Cost-share					
\$0	\$0	\$229,327	\$20,000	\$170,000	\$34,000					

CBEI – Consortium for Building Energy Innovation (formerly EEB Hub)
BP – Budget Period



Project Plan and Schedule

Project Schedule												
Project Start: April, 2014	Completed Work											
Projected End: April 2016		Active Task (in progress work)										
	Milestone/Deliverable (Originally Planned)											
	•	Milestone/Deliverable (Actual)										
		FY2014			FY2015			FY2016				
Task	Q1 (Oct-Dec)	Q2 (Jan-Mar)	Q3 (Apr-Jun)	Q4 (Jul-Sep)	Q1 (Oct-Dec)	Q2 (Jan-Mar)	Q3 (Apr-Jun)	Q4 (Jul-Sep)	Q1 (Oct-Dec)	Q2 (Jan-Mar)	Q3 (Apr-Jun)	Q4 (Jul-Sep)
Past Work												
Provide Case Study (Philadelphia-Peco Partnership)												
Provide draft checklist												
Final checklist												
Synthesize feedback from applying checklist and develop Guidebook table of contents and outline (deliverable changed by DOE) Draft 2-4 Case studies (deliverable changed by DOE)												
Current/Future Work												
Management and Communication for EDA											♦	
Complete 2 case studies based on DOE EDA leadership feedback												
2 additional case studies based on DOE EDA leadership feedback									•			

