

Energy Efficiency &

Renewable Energy

Building America Case Study Technology Solutions for New and Existing Homes

Moisture Management of High-R Walls

PROJECT APPLICATION

Construction: Existing homes with vapor open wall assemblies

Type: Residential

U.S. DEPARTMENT OF

ENERG

Climate Zones: All

TECHNICAL PARAMETERS

Moisture Sources:

Water vapor is moisture that flows from areas of high vapor pressure to low vapor pressure. It can accumulate behind vapor impermeable materials.

Construction moisture is moisture that is stored in materials when exposed to the environment during construction. Rain is the primary source. This was simulated with a starting condition of 28% moisture content.

Air leakage condensation is moisture that condenses on cold interstitial surfaces when air flows through a wall. This was simulated by allowing indoor air to leak at $0.04 \text{ cfm}4/\text{ft}^2$.

Bulk Water represents precipitation that leaks into a wall cavity. It is the most serious of all the leaks. This was simulated by allowing 5% of wind-driven rain to deposit on the sheathing.



Moisture management of high-R walls is important to ensure optimal performance. This case study focuses on how eight high-R walls handle the three main sources of moisture—construction moisture, air leakage condensation, and bulk water leaks.

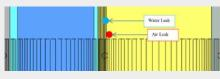
A high-R wall is defined as a wall with an effective R-value that at least doubles the code-required R-value. This includes framing members and any other thermal bridges. Eight wall types were considered in this analysis, divided into four categories: advanced framed walls with exterior insulation, double stud walls with vapor permeable cavity insulation, hybrid wall assemblies using closed cell spray foam cavity insulation, and a structural insulated panel system (SIPS).

Researchers from Building Science Corporation, a U.S. Department of Energy Building America team, used a series of hygrothermal simulations to assess the moisture durability of these eight walls, as identified by the peak daily annual moisture contents, when exposed to three main moisture sources. The walls were simulated in several cities that present a range of climate zones—International Falls, Minnesota; Chicago, Illinois; St. Louis, Missouri; Seattle, Washington; Atlanta, Georgia; and Houston, Texas.

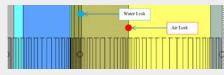
Under idealized circumstances, all of the walls perform well. However, as soon as adverse conditions occur, some of the walls did not adequately manage the moisture problems. The hygrothermal simulations are intended to provide a good, preliminary estimate of wall performance, but additional analysis may be required on a project-by-project basis.

Materials used in the walls should not be installed if they are saturated with water. Proper air barriers should be installed and detailed accordingly. All wall penetrations should be detailed with proper water shedding materials and details.

RESEARCH DETAILS



Advanced frame wall with exterior insulation



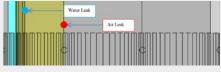
Hybrid advanced frame wall with exterior insulation



Advanced frame wall with ccSPF cavity insulation



Double stud wall with cellulose insulation and polyethylene vapor retarder



Double stud wall with cellulose and 2 in. of ccSPF



Double stud wall with ocSPF insulation



Structural insulated panel wall

For more information, see the Building America report, Moisture Management for High-R Walls, at www.buildingamerica.gov

Image credit: All images were created by the BSC team.

SIP w/11.25-i EPS city E Std Model Climat C72C Houston low Moderate low Moderate low High low Moderate Atlanta High High High C73 Low Low Low low low CZ4C Seattle Low Low High Low High Moderate High Low CZ4 St. Louis Moderate Low Low High Low High High High C75 Chicago High High High High low Low Low low Intl. Falls Moderate C77 low low low High low High High

Val CFI

The above table demonstrates the moisture durability risk for each wall assembly in a range of climates. These risk levels assume air leakage effects for a 2.5 ACH50 home. A "high risk level" indicates that mold growth is likely and that this design is not recommended. A "moderate risk" level suggests a potential for mold growth eventually, depending on frequency and length of wetting, and temperature during wetting. This design can be successful but conservative durability assessments usually require corrective action. A "low risk level" suggests no mold growth or biodeterioration problems.

Conclusions

The conclusions from this research include:

Advanced frame wall with exterior insulation:

- Maintains elevated sheathing temperatures and minimizes air leakage condensation.
- Vapor permeable cavity insulation allows for inward drying.

Hybrid advanced framed wall with exterior insulation:

• Closed cell spray foam (ccSPF) helps isolate the sheathing from interior moisture and air leakage.

Double stud wall/truss wall with cellulose insulation:

• Sheathing susceptible to air leakage condensation.

Double stud wall with ccSPF or open cell spray foam (ocSPF):

- The ccSPF protects the sheathing from air leakage condensation.
- The ocSPF is susceptible to moisture diffusion and requires smart vapor control.

Structural insulated panel:

• Susceptible to significant damage from air leakage at joints. Center of panel poses no significant moisture susceptibility.

U.S. DEPARTMENT OF ENERGY

Energy Efficiency & **Renewable Energy**

For more information, visit: www.buildingamerica.gov

The U.S. Department of Energy's Building America program is engineering the American home for energy performance, durability, quality, affordability, and comfort.

Printed with a renewable-source ink on paper containing at least 50% wastepaper, including 10% post consumer waste.

DOE/GO-102013-4267 • December 2013