



1 - Creating a Climate for Successful Project Implementation

Fred Schoeneborn, CEM, CEA FCS Consulting Services, Inc.

December 09, 2009





Agenda

Seminar Series Overview

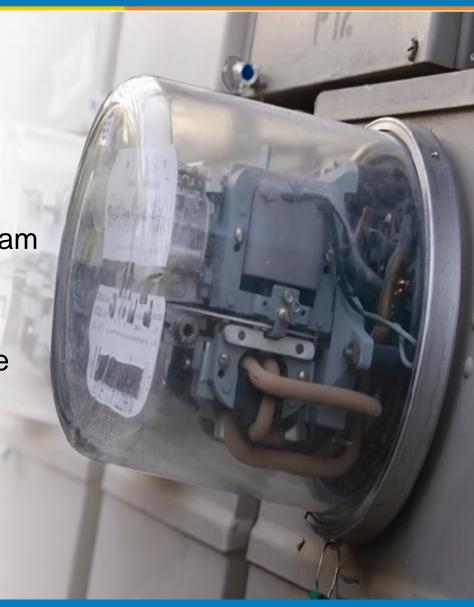
Today's Presentations

Fred Schoeneborn - ORNL team Steve Schultz – 3M

The Implementation Challenge

Future Presentations





Focus of Seminars

12 One-hour seminars are designed to assist
 Save Energy Now LEADER Companies and
 exchange Best Practices on Project Implementation

Conducted every second Wednesday of the month

 Will focus on real world examples, challenges and suggested solutions

- Practical Tools will be made available
- Peer Save Energy Now LEADER company participants

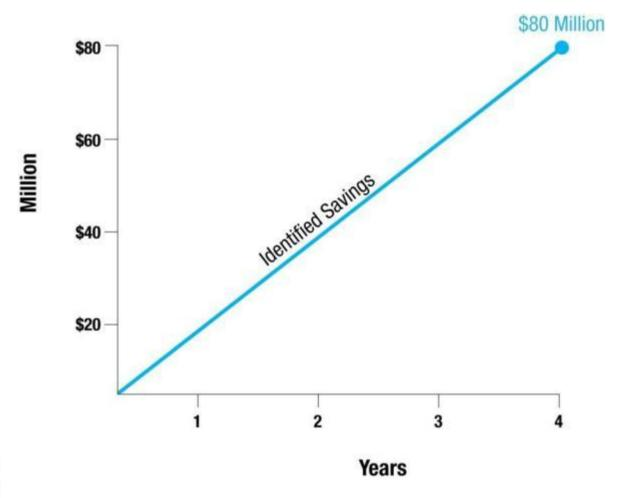


Plant Manager's Bottom Line

"I can't spend Potential Savings identified by Energy Assessments -- Show Me the Money"

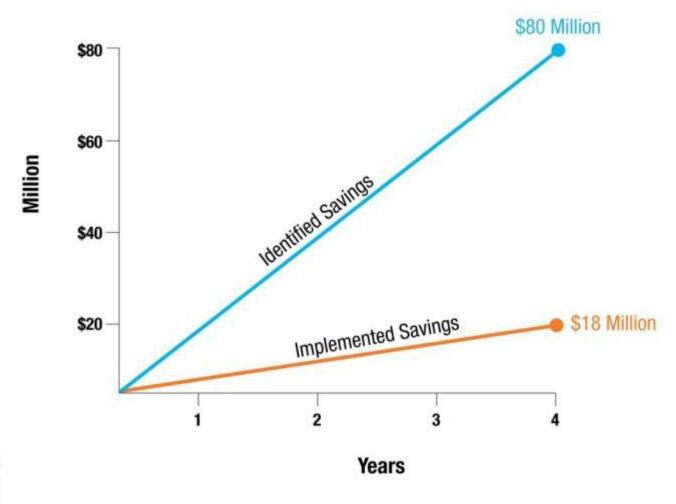


The Implementation "Career" Trap



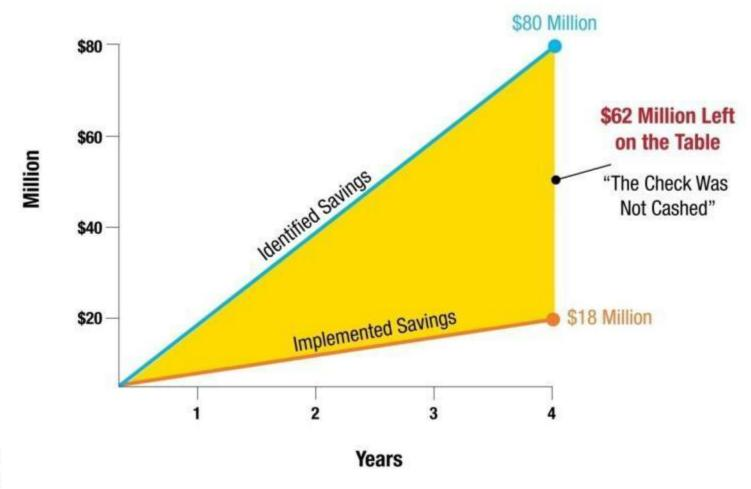


The Implementation "Career" Trap





The Implementation "Career" Trap





"Everything depends on

EXECUTION

Having just a vision is no solution."



Understand the Implementation Challenge

- Lack of available "How to" guidelines
- Shift in focus from :
 Assessment, 50% plant 50% outside help
 Implementation, 90% plant 10% outside help
- Assessment: planned, managed & organized
 Implementation: Jacque DeFault manages
- The assessment euphoria is gone



You are Not Alone

- Single Biggest Challenge of Energy Management Programs
- I have only seen ONE company who had zero problems with Implementation
- All other observed companies struggle with implementation: staffing, funds, departure of assessment hosts, process improvement projects win over energy projects, etc.



An Enabler of Implementation ---Rewards and Recognition

- Steve Schultz 3M Director of Energy, has Created One of the Greatest Internal Rewards and Recognition Programs
- Responds to Radio Station WII-FM



2009 Energy Recognition Program

Tier I Locations

 Based on a Point System Using Energy Dashboard Results

- Team Award Entire Plant Energy Team Qualifies
- Annually
- Self Nomination
 - Tier II Locations
 - Maximum Award Gold Level



3M Energy Program Dashboard

3M										
May 18, 2004	2003 Q1	02	Q3	04	2003 Total	2004 Goal	2004 Q1	Q2	03	Q4
Energy Trend										
Btu/ Pound of Product	5,044	4,272	4,844	4,071	4,475	4,251	4,772	4,772	4,772	4,772
Change ²	-0.38%	-8.54%	0.58%	-2.45%	-2.98%	-4%	-5.39%	11.69%	-1,499	-17.22%
Energy Use (MM Btu)	35,174	37,366	39,227	31,988	37,366	136,546	38,622	38,622	38,622	30,022
Change	7,34%	19.69%	20.39%	9.12%	14.81%		9.80%	3.36%	-1.54%	20.74%
Energy Cost	\$427,278	\$499,812	\$512,885	\$415,380	\$1,854,355	\$1,733,822	\$471,602	\$471,602	\$471,602	\$471,602
Change	9.64%	21.61%	18.57%	7.09%	14.39%		10.37%	-5.64%	-8.05%	13.53%
Energy Cost per MM Btu	\$12.15	\$13.38	\$13.07	\$12.99	\$12.90		\$12.21	\$12.21	\$12.21	\$12,21
World Class Rating										
World Class Energy Assessment Score ²	90%	88%	91%	92%	92%	85%	92%	88%	75%	85%
Projects										
\$ Value of Energy Projects Secured & Delivered	\$6,990	\$165	\$165	\$165	\$7,485	\$74,174	\$12,729	\$12,729	\$12,729	\$12,729
\$ Value of Energy Projects Secured as a % of Plant Energy Spend ^a	1.6%	0.0%	0.0%	0.0%	0.4%	4%	2.7%	2.7%	2.7%	2.7%
S of Projects Identified, Being Evaluated & Planned	\$0	S0	\$0	\$12,729	\$12,729		\$0	\$0	\$0	\$0

roduct Reducti	on
4%	
3 - 4%	
2 - 3%	
1%	
0 - 1%	

ant Energy Program ffectiveness Rating
90%
85%
80 - 85%
70 - 79%
69% -

Projects Secured – % Delivered Compared To Plant Spend	Points	
4%	5	
3 - 4%	4	
2 - 3%	3	
1 - 2%	0	
0 - 1%	0	



Energy Award Winners 2009*

Platinum	Gold	Silver	Bronze
Brownwood	3M Center	Alexandria	Menomonie
New Ulm	Corona	Austin Center	Valley
Tonawood	Greenville	Brookings	(A)
Atherstone	Guin	Cynthiana	Naju
		Nevada	Najo
Aycliff	Beauchamp	Hutchinson	
Brookville Tape	Hilden	Prarie du Chien	
Gorseinon	Seefeld	Wausua	
Ribeiro Preto	Singapore	Springfield	
san Luis Potosi			
		Gendorf	
		Higashine	
		Itapetininga	
		Kamen	
		London Ontario	
		Sumare	
		Yang-Mei	

^{*} For results achieved in 2008

Plant Energy Team Recognition

Award Level	Dinner	Lunch/ Coffee	Certificate	
Platinum	Team with Significant Others		X	
Gold		Team Box Lunch	X	
Silver		Team Coffee, Cookies	X	
Bronze			X	

Certificates signed by Vice President of Engineering and Corporate Energy Manager





3M CEO George Buckley presenting the 2008 Platinum Energy Awards to the 3M Plant in Sumare', Brazil

Future Save Energy Now LEADER web conferences on project implementation

- January 13, 2010 2 PM eastern "Preparing for project implementation Before an assessment"
- Please share with us any comments regarding these web conferences – these are YOUR sessions and we want to make them as meaningful as possible for you
- Send comments to Lindsay Bixby at: <u>LBixby@bcs-hq.com</u>



Now Your Questions



THANK YOU

